

Product datasheet for TL307375V

OriGene Technologies, Inc.

9620 Medical Center Drive, Ste 200 Rockville, MD 20850, US Phone: +1-888-267-4436 https://www.origene.com techsupport@origene.com EU: info-de@origene.com CN: techsupport@origene.cn

Transmembrane Protein 175 (TMEM175) Human shRNA Lentiviral Particle (Locus ID 84286)

Product data:

Product Type: shRNA Lentiviral Particles

Product Name: Transmembrane Protein 175 (TMEM175) Human shRNA Lentiviral Particle (Locus ID 84286)

Locus ID: 84286

Synonyms: hTMEM175

Vector: pGFP-C-shLenti (TR30023)

Format: Lentiviral particles

Components: TMEM175 - Human shRNA lentiviral particles (4 unique 29mer target-specific shRNA, 1

scramble control), 0.5 ml each, >10^7 TU/ml.

RefSeq: NM 001297423, NM 001297424, NM 001297425, NM 001297426, NM 001297427,

NM 001297428, NM 032326, NM 032326.1, NM 032326.2, NM 032326.3, NM 001297426.1,

NM 001297427.1, NM 001297428.1, NM 001297424.1, NM 001297425.1, BC005158, BC047738, BC063488, BC095416, BC118552, NM 001297427.2, NM 001297423.2,

NM 001297428.2, NM 001297424.2, NM 001297425.2

UniProt ID: O9BSA9

Summary: Organelle-specific potassium channel specifically responsible for potassium conductance in

endosomes and lysosomes. Forms a potassium-permeable leak-like channel, which regulates lumenal pH stability and is required for autophagosome-lysosome fusion. Constitutes the

major lysosomal potassium channel.[UniProtKB/Swiss-Prot Function]

shRNA Design: These shRNA constructs were designed against multiple splice variants at this gene locus. To

be certain that your variant of interest is targeted, please contact <u>techsupport@origene.com</u>. If you need a special design or shRNA sequence, please utilize our <u>custom shRNA service</u>.



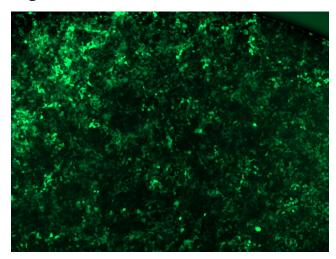
Transmembrane Protein 175 (TMEM175) Human shRNA Lentiviral Particle (Locus ID 84286) – TL307375V

Performance Guaranteed:

OriGene guarantees that the sequences in the shRNA expression cassettes are verified to correspond to the target gene with 100% identity. One of the four constructs at minimum are guaranteed to produce 70% or more gene expression knock-down provided a minimum transfection efficiency of 80% is achieved. Western Blot data is recommended over qPCR to evaluate the silencing effect of the shRNA constructs 72 hrs post transfection. To properly assess knockdown, the gene expression level from the included scramble control vector must be used in comparison with the target-specific shRNA transfected samples.

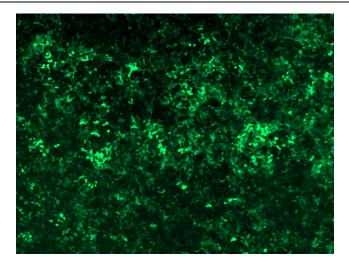
For non-conforming shRNA, requests for replacement product must be made within ninety (90) days from the date of delivery of the shRNA kit. To arrange for a free replacement with newly designed constructs, please contact Technical Services at techsupport@origene.com. Please provide your data indicating the transfection efficiency and measurement of gene expression knockdown compared to the scrambled shRNA control (Western Blot data preferred).

Product images:

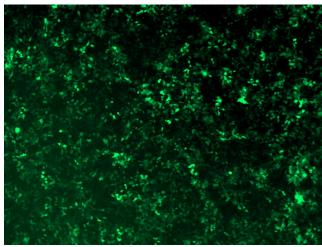


GFP signal was observed under microscope at 48 hours after transduction of TL307375A virus into HEK293 cells. TL307375A virus was prepared using lenti-shRNA TL307375A and [TR30037] packaging kit.

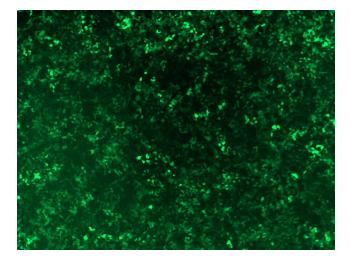




GFP signal was observed under microscope at 48 hours after transduction of TL307375B virus into HEK293 cells. TL307375B virus was prepared using lenti-shRNA TL307375B and [TR30037] packaging kit.



GFP signal was observed under microscope at 48 hours after transduction of [TL307375C] virus into HEK293 cells. [TL307375C] virus was prepared using lenti-shRNA [TL307375C] and [TR30037] packaging kit.



GFP signal was observed under microscope at 48 hours after transduction of [TL307375D] virus into HEK293 cells. [TL307375D] virus was prepared using lenti-shRNA [TL307375D] and [TR30037] packaging kit.