

OriGene Technologies, Inc.

9620 Medical Center Drive, Ste 200 Rockville, MD 20850, US Phone: +1-888-267-4436 https://www.origene.com techsupport@origene.com EU: info-de@origene.com CN: techsupport@origene.cn

Product datasheet for TA813323

CD47 Mouse Monoclonal Antibody [Clone ID: OTI6A2]

Product data:

Product Type:	Primary Antibodies
Clone Name:	OTI6A2
Applications:	FC
Recommended Dilution:	FLOW 1:100
Reactivity:	Human
Host:	Mouse
lsotype:	lgG1
Clonality:	Monoclonal
Immunogen:	Full length human recombinant protein of human CD47 (NP_001768) produced in HEK293T cell.
Formulation:	PBS (pH 7.3) containing 1% BSA, 50% glycerol and 0.02% sodium azide.
Concentration:	1 mg/ml
Purification:	Purified from mouse ascites fluids or tissue culture supernatant by affinity chromatography (protein A/G)
Conjugation:	Unconjugated
Storage:	Store at -20°C as received.
Stability:	Stable for 12 months from date of receipt.
Predicted Protein Size:	35.21 kDa
Gene Name:	CD47 molecule
Database Link:	<u>NP 001768</u> <u>Entrez Gene 961 Human</u> <u>Q08722</u>
Background:	This gene encodes a membrane protein, which is involved in the increase in intracellular calcium concentration that occurs upon cell adhesion to extracellular matrix. The encoded protein is also a receptor for the C-terminal cell binding domain of thrombospondin, and it may play a role in membrane transport and signal transduction. This gene has broad tissue distribution, and is reduced in expression on Rh erythrocytes. Alternatively spliced transcript variants have been found for this gene. [provided by RefSeq, Jul 2010]



This product is to be used for laboratory only. Not for diagnostic or therapeutic use. ©2023 OriGene Technologies, Inc., 9620 Medical Center Drive, Ste 200, Rockville, MD 20850, US

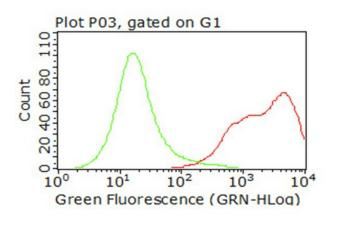
CD47 Mouse Monoclonal Antibody [Clone ID: OTI6A2] – TA813323		CD47 Mouse Monoclonal Antibody [Clone ID: OTI6A2] – TA813323
---------------------------------------------------------------------	--	--------------------------------------------------------------

Synonyms:

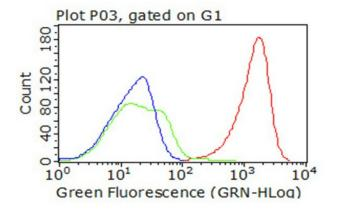
IAP; MER6; OA3 **Protein Families:** Druggable Genome, Transmembrane

Protein Pathways: ECM-receptor interaction

Product images:

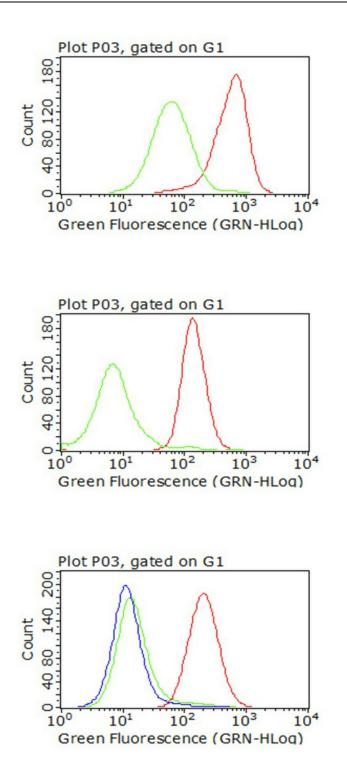


Flow cytometric analysis of living 293T cells transfected with CD47 overexpression plasmid ([RC218813]), Red) using anti-CD47 antibody (TA813323). Cells incubated with a non-specific antibody (Green) were used as isotype control (1:100).



Flow cytometric analysis of living Jurkat cells, using anti-CD47 antibody (TA813323, Red), compared to an isotype control (green), and a PBS control (blue) (1:100).

This product is to be used for laboratory only. Not for diagnostic or therapeutic use. ©2023 OriGene Technologies, Inc., 9620 Medical Center Drive, Ste 200, Rockville, MD 20850, US



Flow cytometric analysis of living Raji cells, using anti-CD47 antibody (TA813323, Red), compared to an isotype control (green) (1:100).

Flow cytometric analysis of living Ramos cells, using anti-CD47 antibody (TA813323, Red), compared to an isotype control (green) (1:100).

Flow cytometric analysis of living K562 cells, using anti-CD47 antibody (TA813323, Red), compared to an isotype control (green), and a PBS control (blue) (1:100).

This product is to be used for laboratory only. Not for diagnostic or therapeutic use. ©2023 OriGene Technologies, Inc., 9620 Medical Center Drive, Ste 200, Rockville, MD 20850, US