

Product datasheet for TA808696BM

OriGene Technologies, Inc.

9620 Medical Center Drive, Ste 200 Rockville, MD 20850, US Phone: +1-888-267-4436 https://www.origene.com techsupport@origene.com EU: info-de@origene.com CN: techsupport@origene.cn

CNOT2 Mouse Monoclonal Antibody (HRP conjugated) [Clone ID: OTI9B10]

Product data:

Product Type: Primary Antibodies

Clone Name: OTI9B10
Applications: IHC, WB

Reactivity: WB 1:2000, IHC 1:150 **Reactivity:** Human, Mouse, Rat

Host: Mouse Isotype: IgG2b

Clonality: Monoclonal

Immunogen: Full length human recombinant protein of human CNOT2(NP_055330) produced in E.coli.

Formulation: PBS (pH 7.3) containing 1% BSA, 50% glycerol.

Concentration: 0.5 mg/ml

Purification: Purified from mouse ascites fluids or tissue culture supernatant by affinity chromatography

(protein A/G)

Conjugation: HRP

Storage: Store at -20°C as received.

Stability: Stable for 12 months from date of receipt.

Predicted Protein Size: 59.6 kDa

Gene Name: CCR4-NOT transcription complex subunit 2

Database Link: NP 055330

Entrez Gene 72068 MouseEntrez Gene 299805 RatEntrez Gene 4848 Human

Q9NZN8

Background: This gene encodes a subunit of the multi-component CCR4-NOT complex. The CCR4-NOT

complex regulates mRNA synthesis and degradation and is also thought to be involved in mRNA splicing, transport and localization. The encoded protein interacts with histone

deacetylases and functions as a repressor of polymerase II transcription. Alternatively spliced

transcript variants have been observed for this gene. [provided by RefSeq, Dec 2010]

Synonyms: CDC36; HSPC131; NOT2; NOT2H

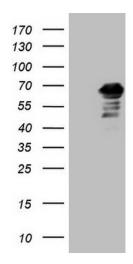




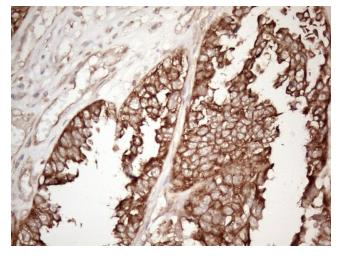
Protein Families: Transcription Factors

Protein Pathways: RNA degradation

Product images:

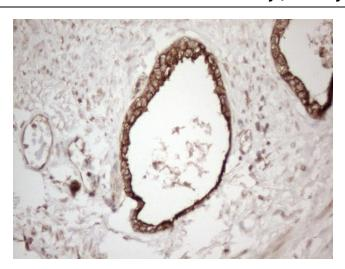


HEK293T cells were transfected with the pCMV6-ENTRY control (Left lane) or pCMV6-ENTRY CNOT2 ([RC204121], Right lane) cDNA for 48 hrs and lysed. Equivalent amounts of cell lysates (5 ug per lane) were separated by SDS-PAGE and immunoblotted with anti-CNOT2 (1:2000). Positive lysates [LY415217] (100ug) and [LC415217] (20ug) can be purchased separately from OriGene.



Immunohistochemical staining of paraffinembedded Adenocarcinoma of Human ovary tissue using anti-CNOT2 mouse monoclonal antibody. (Heat-induced epitope retrieval by 1mM EDTA in 10mM Tris buffer (pH8.5) at 120°C for 3min, [TA808696]) (1:150)





Immunohistochemical staining of paraffinembedded Carcinoma of Human prostate tissue using anti-CNOT2 mouse monoclonal antibody. (Heat-induced epitope retrieval by 1mM EDTA in 10mM Tris buffer (pH8.5) at 120°C for 3min, [TA808696]) (1:150)