

## Product datasheet for TA500392BM

#### OriGene Technologies, Inc.

9620 Medical Center Drive, Ste 200 Rockville, MD 20850, US Phone: +1-888-267-4436 https://www.origene.com techsupport@origene.com EU: info-de@origene.com CN: techsupport@origene.cn

### OXSR1 Mouse Monoclonal Antibody (HRP conjugated) [Clone ID: OTI1F3]

#### **Product data:**

**Product Type:** Primary Antibodies

Clone Name: OTI1F3
Applications: IHC, WB

Recommended Dilution: WB 1:1000, IHC 1:150

Reactivity: Human, Dog, Rat, Monkey, Mouse

Host: Mouse Isotype: IgG1

Clonality: Monoclonal

**Immunogen:** Full-length protein expressed in 293T cell transfected with human OXSR1 expression vector

**Formulation:** PBS (pH 7.3) containing 1% BSA, 50% glycerol.

**Concentration:** 0.5 mg/ml

**Purification:** Purified from mouse ascites fluids or tissue culture supernatant by affinity chromatography

(protein A/G)

Conjugation: HRP

**Storage:** Store at -20°C as received.

**Stability:** Stable for 12 months from date of receipt.

Predicted Protein Size: 57.8 kDa

**Gene Name:** oxidative stress responsive kinase 1

Database Link: NP 005100

Entrez Gene 108737 MouseEntrez Gene 316064 RatEntrez Gene 607809 DogEntrez Gene

696362 MonkeyEntrez Gene 9943 Human

<u>095747</u>

**Background:** The product of this gene belongs to the Ser/Thr protein kinase family of proteins. It regulates

downstream kinases in response to environmental stress, and may play a role in regulating the actin cytoskeleton. Regulates downstream kinases in response to environmental stress.

May also have a function in regulating the actin cytoskeleton

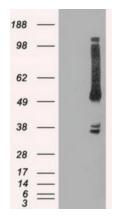
Synonyms: OSR1

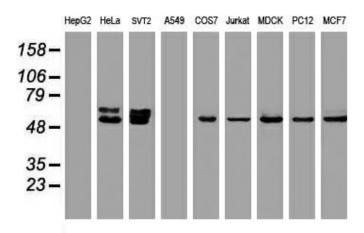




**Protein Families:** Druggable Genome, Protein Kinase

# **Product images:**

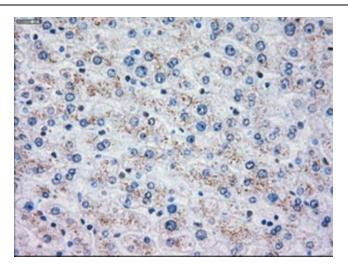




HEK293T cells were transfected with the pCMV6-ENTRY control (Cat# [PS100001], Left lane) or pCMV6-ENTRY OXSR1 (Cat# [RC200396], Right lane) cDNA for 48 hrs and lysed. Equivalent amounts of cell lysates (5 ug per lane) were separated by SDS-PAGE and immunoblotted with anti-OXSR1(Cat# [TA500392]). Positive lysates [LY401573] (100ug) and [LC401573] (20ug) can be purchased separately from OriGene.

Western blot analysis of extracts (35ug) from 9 different cell lines by using anti-OXSR1 monoclonal antibody.





Immunohistochemical staining of paraffinembedded Human liver tissue within the normal limits using anti-OXSR1 mouse monoclonal antibody. (Heat-induced epitope retrieval by 10mM citric buffer, pH6.0, 100°C for 10min, [TA500392])