

Product datasheet for TA369225

NANOS2 Rabbit Polyclonal Antibody

Product data:

Product Type: Primary Antibodies

Applications: IHC

Recommended Dilution: IHC: 25-100

Positive control: Human thyroid cancer Predicted cell location: Cytoplasm

Reactivity: Human
Host: Rabbit
Isotype: IgG

Clonality: Polyclonal

Immunogen: Fusion protein of human NANOS2

Formulation: pH7.4 PBS, 0.05% NaN3, 40% Glycerol

Concentration: lot specific

Purification: Antigen affinity purification

Conjugation: Unconjugated Storage: Store at -20°C.

Stability: 1 year

Gene Name: nanos homolog 2 (Drosophila)

Database Link: Entrez Gene 339345 Human

P60321

Background: Plays a key role in the sexual differentiation of germ cells by promoting the male fate but

suppressing the female fate. Represses the female fate pathways by suppressing meiosis, which in turn results in the promotion of the male fate. Maintains the suppression of meiosis by preventing STRA8 expression, which is required for premeiotic DNA replication, after CYP26B1 is decreased. Regulates the localization of the CCR4-NOT deadenylation complex to P-bodies and plays a role in recruiting the complex to trigger the degradation of mRNAs involved in meiosis. Required for the maintenance of the spermatogonial stem cell

population. Not essential for the assembly of P-bodies but is required for the maintenance of

their normal state (By similarity).



OriGene Technologies, Inc. 9620 Medical Center Drive, Ste 200

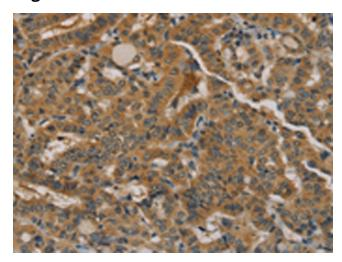
CN: techsupport@origene.cn

Rockville, MD 20850, US Phone: +1-888-267-4436 https://www.origene.com techsupport@origene.com EU: info-de@origene.com

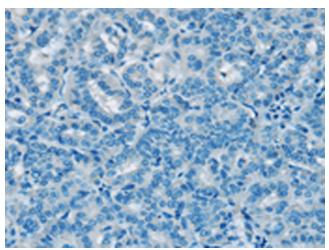


Synonyms: NOS2

Product images:

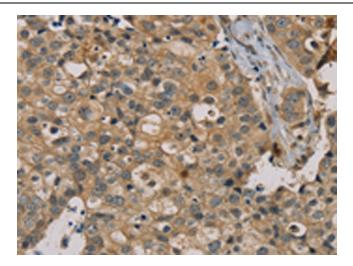


Immunohistochemistry of paraffin-embedded Human thyroid cancer tissue using TA369225 (NANOS2 Antibody) at dilution 1/20 (Original magnification: ×200)

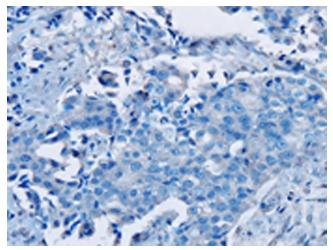


Immunohistochemistry of paraffin-embedded Human thyroid cancer tissue using TA369225 (NANOS2 Antibody) at dilution 1/20, treated with fusion protein. (Original magnification: ×200)





Immunohistochemistry of paraffin-embedded Human breast cancer tissue using TA369225 (NANOS2 Antibody) at dilution 1/20 (Original magnification: ×200)



Immunohistochemistry of paraffin-embedded Human breast cancer tissue using TA369225 (NANOS2 Antibody) at dilution 1/20, treated with fusion protein. (Original magnification: ×200)