

Product datasheet for TA365152

WDR68 (DCAF7) Rabbit Polyclonal Antibody

Product data:

Product Type: Primary Antibodies

Applications: IHC

Recommended Dilution: IHC: 25-100

Positive control: Human liver cancer Predicted cell location: Cytoplasm

Reactivity: Human, Mouse

Host: Rabbit Isotype: IgG

Clonality: Polyclonal

Immunogen: Fusion protein of human DCAF7

Formulation: pH7.4 PBS, 0.05% NaN3, 40% Glycerol

Concentration: lot specific

Purification: Antigen affinity purification

Conjugation: Unconjugated Storage: Store at -20°C.

Stability: 1 year

Gene Name: DDB1 and CUL4 associated factor 7

Database Link: Entrez Gene 10238 Human

P61962

Background: This gene encodes a protein with multiple WD40 repeats which facilitate protein-protein

interactions and thereby enable the assembly of multiprotein complexes. This protein has been shown to function as a scaffold protein for protein complexes involved in kinase signaling. This highly conserved gene is present in eukaryotic plants, fungi, and animals. The

ortholog of this gene was first identified in plants as a key regulator of anthocyanin biosynthesis and flower pigmentation. Alternative splicing results in multiple transcript

variants.

Synonyms: AN11; HAN11; SWAN-1; WDR68



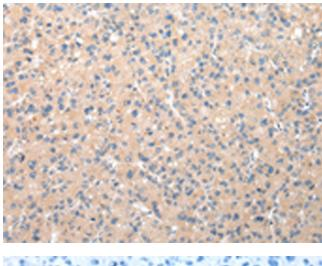
OriGene Technologies, Inc. 9620 Medical Center Drive, Ste 200

CN: techsupport@origene.cn

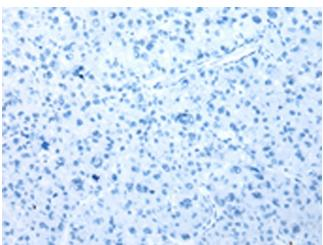
Rockville, MD 20850, US Phone: +1-888-267-4436 https://www.origene.com techsupport@origene.com EU: info-de@origene.com



Product images:

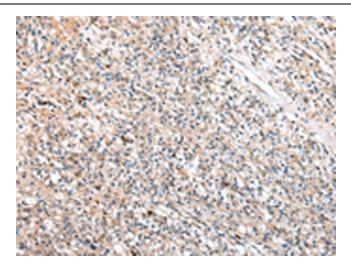


Immunohistochemistry of paraffin-embedded Human liver cancer tissue using TA365152 (DCAF7 Antibody) at dilution 1/35 (Original magnification: ×200)

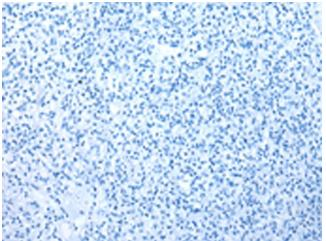


Immunohistochemistry of paraffin-embedded Human liver cancer tissue using TA365152 (DCAF7 Antibody) at dilution 1/35, treated with fusion protein. (Original magnification: ×200)





Immunohistochemistry of paraffin-embedded Human prostate cancer tissue using TA365152 (DCAF7 Antibody) at dilution 1/35 (Original magnification: ×200)



Immunohistochemistry of paraffin-embedded Human prostate cancer tissue using TA365152 (DCAF7 Antibody) at dilution 1/35, treated with fusion protein. (Original magnification: ×200)