

Product datasheet for TA340644

OriGene Technologies, Inc.

9620 Medical Center Drive, Ste 200 Rockville, MD 20850, US Phone: +1-888-267-4436 https://www.origene.com techsupport@origene.com EU: info-de@origene.com CN: techsupport@origene.cn

Estrogen Related Receptor gamma (ESRRG) Rabbit Polyclonal Antibody

Product data:

Product Type: Primary Antibodies

Applications: IHC

Recommended Dilution: IHC-P (34 - 68 μg/ml)

Reactivity: Human

Host: Rabbit

Clonality: Polyclonal

Immunogen: ESRRG / ERR Gamma antibody was raised against synthetic 16 amino acid peptide from near

N-terminus of human ESRRG / ERR3. Percent identity with other species by BLAST analysis: Human, Gorilla, Orangutan, Gibbon, Monkey, Marmoset, Mouse, Rat, Bovine, Dog, Bat, Hamster, Elephant, Panda, Horse, Rabbit, Opossum, Turkey, Chicken, Platypus, Lizard,

Xenopus, Zebrafish (100%); Medaka, Pufferfish, Stickleback (94%).

Formulation: PBS, 0.1% sodium azide.

Concentration: lot specific

Purification: Immunoaffinity purified

Conjugation: Unconjugated

Storage: Store at -20°C as received.

Stability: Stable for 12 months from date of receipt.

Gene Name: estrogen related receptor gamma

Database Link: NP 001429

Entrez Gene 2104 Human

P62508

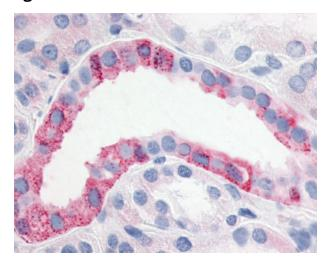
Synonyms: ERR3; ERRgamma; NR3B3

Protein Families: Druggable Genome, Nuclear Hormone Receptor, Transcription Factors

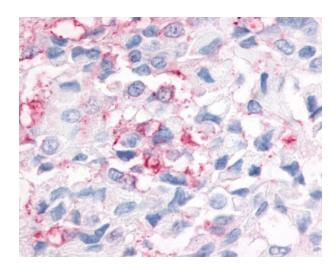




Product images:

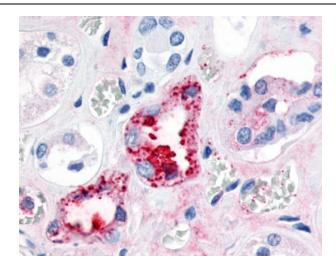


Anti-ESRRG / ERR Gamma antibody IHC of human kidney. Immunohistochemistry of formalin-fixed, paraffin-embedded tissue after heat-induced antigen retrieval.



Anti-ESRRG / ERR3 antibody IHC of human breast cancer. Immunohistochemistry of formalin-fixed, paraffin-embedded tissue after heat-induced antigen retrieval.





Anti-ESRRG / ERR Gamma antibody IHC of human kidney, diabetes. Immunohistochemistry of formalin-fixed, paraffin-embedded tissue after heat-induced antigen retrieval.