

Product datasheet for TA336829

HSP70-1A (HSPA1A) Rabbit Polyclonal Antibody

Product data:

Product Type: Primary Antibodies Block/Neutralize, Electron Microscopy, FC, IHC, Simple Western, WB **Applications:** Recommended Dilution: Block/Neutralize, Flow Cytometry, Electron Microscopy, Western Blot: 1:1000, Immunohistochemistry-Paraffin: 1:400, Simple Western: 1:50, Immunohistochemistry: 1:400 **Reactivity:** Human Host: Rabbit **Clonality:** Polyclonal A synthetic peptide made to a C-terminus portion of the human Hsp70 protein (between Immunogen: residues 600-641) [UniProt P08107] Formulation: PBS, 0.05% Sodium Azide. Store at 4C short term. Aliquot and store at -20C long term. Avoid freeze-thaw cycles. **Concentration:** lot specific **Purification:** Immunogen affinity purified **Conjugation:** Unconjugated Storage: Store at -20°C as received. Stability: Stable for 12 months from date of receipt. Gene Name: heat shock protein family A (Hsp70) member 1A Database Link: NP 005336 Entrez Gene 3303 Human PODMV8 Synonyms: HEL-S-103; HSP70-1; HSP70-1A; HSP70.1; HSP70I; HSP72; HSPA1 Note: This Hsp70 antibody is useful for Western blot and IHC-paraffin embedded sections. Antigen processing and presentation, Endocytosis, MAPK signaling pathway, Prion diseases, **Protein Pathways:** Spliceosome




This product is to be used for laboratory only. Not for diagnostic or therapeutic use. ©2024 OriGene Technologies, Inc., 9620 Medical Center Drive, Ste 200, Rockville, MD 20850, US

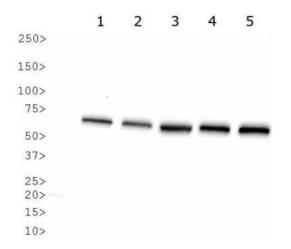
OriGene Technologies, Inc.

9620 Medical Center Drive, Ste 200 Rockville, MD 20850, US Phone: +1-888-267-4436 https://www.origene.com techsupport@origene.com EU: info-de@origene.com CN: techsupport@origene.cn

Product images:



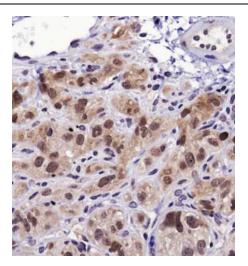
Simple Western: HSP70/HSPA1A Antibody TA336829 - Lane view shows a specific band for Hsp70 in 1.0 mg/ml of HeLa lysate. This experiment was performed under reducing conditions using the 12-230kDa separation system.



Western Blot: HSP70/HSPA1A Antibody TA336829 - Analysis of HSP70 in (1) human brain, (2) human liver, (3) human testes, (4) human skeletal muscle, and (5) human heart.

This product is to be used for laboratory only. Not for diagnostic or therapeutic use. ©2024 OriGene Technologies, Inc., 9620 Medical Center Drive, Ste 200, Rockville, MD 20850, US





Immunohistochemistry: HSP70/HSPA1A Antibody TA336829 - Analysis of Hsp70 in human xenograft kidney cancer using DAB with hematoxylin counterstain.

This product is to be used for laboratory only. Not for diagnostic or therapeutic use. ©2024 OriGene Technologies, Inc., 9620 Medical Center Drive, Ste 200, Rockville, MD 20850, US