

## **Product datasheet for TA323522**

## Alpha 2 Antiplasmin (SERPINF2) Rabbit Polyclonal Antibody

**Product data:** 

**Product Type:** Primary Antibodies

**Applications:** IHC, WB

Recommended Dilution: WB: 500-2000

WB positive control: Human normal stomach tissue

IHC: 50-200

Positive control: Human liver cancer Predicted cell location: Cytoplasm

Reactivity: Human
Host: Rabbit
Isotype: IgG

Clonality: Polyclonal

**Immunogen:** Synthetic peptide corresponding to a region derived from 70-84 amino acids of human serpin

peptidase inhibitor, clade F (alpha-2 antiplasmin, pigment epithelium derived factor), member

2

Formulation: PBS pH7.3, 0.05% NaN3, 50% glycerol

**Concentration:** lot specific

**Purification:** Antigen affinity purification

Conjugation: Unconjugated

**Storage:** Store at -20°C as received.

**Stability:** Stable for 12 months from date of receipt.

**Gene Name:** serpin family F member 2

Database Link: NP 000925

Entrez Gene 5345 Human

P08697



**OriGene Technologies, Inc.** 9620 Medical Center Drive, Ste 200

CN: techsupport@origene.cn

Rockville, MD 20850, US Phone: +1-888-267-4436 https://www.origene.com techsupport@origene.com EU: info-de@origene.com



Background: This gene encodes a member of the serpin family of serine protease inhibitors. The protein is

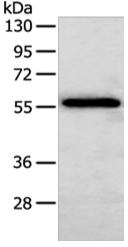
> a major inhibitor of plasmin, which degrades fibrin and various other proteins. Consequently, the proper function of this gene has a major role in regulating the blood clotting pathway. Mutations in this gene result in alpha-2-plasmin inhibitor deficiency, which is characterized by severe hemorrhagic diathesis. Multiple transcript variants encoding different isoforms have

been found for this gene.

A2AP; AAP; ALPHA-2-PI; API; PLI Synonyms:

**Protein Families:** Druggable Genome, Secreted Protein **Protein Pathways:** Complement and coagulation cascades

## **Product images:**





Lane: Human normal stomach tissue

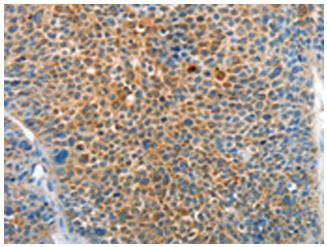
Primary antibody: TA323522 (SERPINF2 Antibody)

at dilution 1/200

Secondary antibody: Goat anti rabbit IgG at

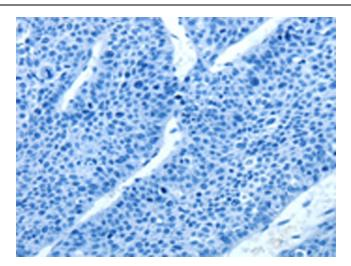
1/8000 dilution

Exposure time: 10 seconds



Immunohistochemistry of paraffin-embedded Human liver cancer tissue using TA323522 (SERPINF2 Antibody) at dilution 1/50 (Original magnification: ×200)





Immunohistochemistry of paraffin-embedded Human liver cancer tissue using TA323522 (SERPINF2 Antibody) at dilution 1/50, treated with synthetic peptide. (Original magnification: ×200)