

## **Product datasheet for TA322947**

## **RPTP mu (PTPRM) Rabbit Polyclonal Antibody**

**Product data:** 

**Product Type:** Primary Antibodies

Applications: IHC

Recommended Dilution: IHC: 100-300

Positive control: Human esophagus cancer

Predicted cell location: Cytoplasm

Reactivity: Human, Mouse

Host: Rabbit Isotype: IgG

Clonality: Polyclonal

**Immunogen:** Synthetic peptide corresponding to a region derived from 1370-1385 amino acids of Human

protein tyrosine phosphatase, receptor type, M

Formulation: PBS pH7.3, 0.05% NaN3, 50% glycerol

**Concentration:** lot specific

**Purification:** Antigen affinity purification

**Conjugation:** Unconjugated

**Storage:** Store at -20°C as received.

**Stability:** Stable for 12 months from date of receipt.

**Gene Name:** protein tyrosine phosphatase, receptor type M

Database Link: NP 002836

Entrez Gene 19274 MouseEntrez Gene 5797 Human

P28827



**OriGene Technologies, Inc.** 9620 Medical Center Drive, Ste 200

CN: techsupport@origene.cn

Rockville, MD 20850, US Phone: +1-888-267-4436 https://www.origene.com techsupport@origene.com EU: info-de@origene.com



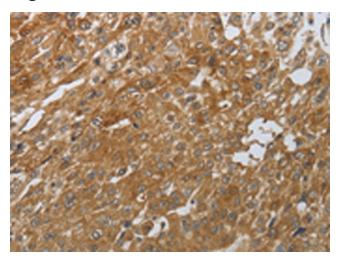
Background:

The protein encoded by this gene is a member of the protein tyrosine phosphatase (PTP) family. PTPs are known to be signaling molecules that regulate a variety of cellular processes including cell growth; differentiation; mitotic cycle; and oncogenic transformation. This PTP possesses an extracellular region; a single transmembrane region; and two tandem catalytic domains; and thus represents a receptor-type PTP. The extracellular region contains a meprin-A5 antigen-PTP mu (MAM) domain; an Ig-like domain and four fibronectin type III-like repeats. This PTP has been shown to mediate cell-cell aggregation through the interaction with another molecule of this PTP on an adjacent cell. This PTP can interact with scaffolding protein RACK1/GNB2L1; which may be necessary for the downstream signaling in response to cell-cell adhesion. Alternative splicing results in multiple transcripts encoding distinct isoforms.

Synonyms: hR-PTPu; PTPRL1; R-PTP-MU; RPTPM; RPTPU

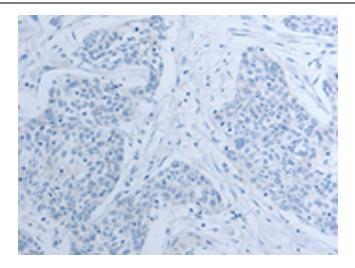
Protein Families: Druggable Genome, Phosphatase, Transmembrane
Protein Pathways: Adherens junction, Cell adhesion molecules (CAMs)

## **Product images:**

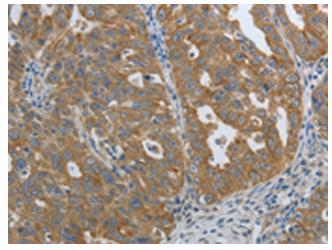


Immunohistochemistry of paraffin-embedded Human esophagus cancer tissue using TA322947 (PTPRM Antibody) at dilution 1/80 (Original magnification: ×200)

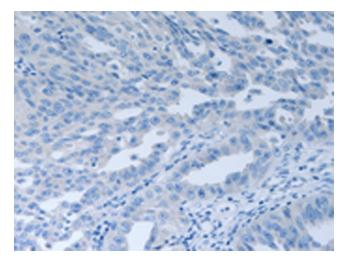




Immunohistochemistry of paraffin-embedded Human esophagus cancer tissue using TA322947 (PTPRM Antibody) at dilution 1/80, treated with synthetic peptide. (Original magnification: ×200)



Immunohistochemistry of paraffin-embedded Human ovarian cancer tissue using TA322947 (PTPRM Antibody) at dilution 1/80 (Original magnification: ×200)



Immunohistochemistry of paraffin-embedded Human ovarian cancer tissue using TA322947 (PTPRM Antibody) at dilution 1/80, treated with synthetic peptide. (Original magnification: ×200)