

Product datasheet for RR200507

Mbp (NM_001025289) Rat Tagged ORF Clone

Product data:

Product Type: Expression Plasmids

Product Name: Mbp (NM_001025289) Rat Tagged ORF Clone

Tag: Myc-DDK

Symbol: Mbp

Synonyms: Mbps

Vector: pCMV6-Entry (PS100001)

E. coli Selection: Kanamycin (25 ug/mL)

Cell Selection: Neomycin

ORF Nucleotide >RR200507 representing NM_001025289
Sequence: Red=Cloning site Blue=ORF Green=Tags(s)

TTTTGTAATACGACTCACTATAGGGCGGCCGGGAATTCGTCGACTGGATCCGGTACCGAGGAGATCTGCC

GCCGCGATCGCC

ATGGGAAACCACTCTGGAAAGCGAGAATTAGCATCTGAGAAGGCCAGTAAGGATGGTGAGATTCACCGAG
GAGAGGCTGAAAAAAAAGGAAGCGTTGGCAAGCTTTCTCAGACCGCCTCAGAAGAACAGTGATGTTTTGG
GGAGGCAGATGCGATCCAGAACAATGGGACCTCGGCCGAGGACACAGCGGTGACAGACTCCAAGCACACA
GCAGACCCAAAGAATAACTGGCAGGGTGCCCACCCAGCTGACCCAGGGAACCGCCCCCACTTGATCCGCC
TCTTTTCCCGAGATGCCCCGGGAAGGGAGGACAACACCTTCAAAGACAGGCCCTCAGAGTCCGACGAGCT
TCAGACCATCCAAGAAGATCCCACAGCAGCTTCCGAAGGCCTTGGATGGCATCACAGAAGAAGACCC
TCACAGCGACACGGATCCAAGTACTTGGCCACAGCAAGTACCATGGACCATGCCCGGCATGGCTTCCTCC
CAAGGCACAGAGACACGGGCATCCTTGACTCCATCGGGCGCTTCTTTAGCGGTGACAGGGGTGCGCCCAA
GCGGGGCTCTGGCAAGGTGAGCTCCGAGGCG

ACGCGTACGCGGCCGCTCGAGCAGAAACTCATCTCAGAAGAGGATCTGGCAGCAAATGATATCCTGGATT

ACAAGGATGACGACGATAAGGTTTAA

Protein Sequence: >RR200507 representing NM_001025289

Red=Cloning site Green=Tags(s)

MGNHSGKRELASEKASKDGEIHRGEAEKKRSVGKLSQTASEDSDVFGEADAIQNNGTSAEDTAVTDSKHT ADPKNNWQGAHPADPGNRPHLIRLFSRDAPGREDNTFKDRPSESDELQTIQEDPTAASEGLDVMASQKRP

SQRHGSKYLATASTMDHARHGFLPRHRDTGILDSIGRFFSGDRGAPKRGSGKVSSEA

TRTRPLEQKLISEEDLAANDILDYKDDDDKV

Restriction Sites: Sgfl-Mlul



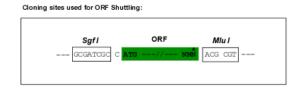
OriGene Technologies, Inc. 9620 Medical Center Drive, Ste 200

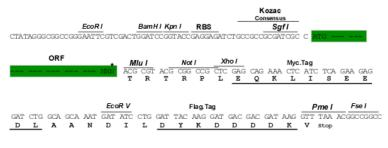
Rockville, MD 20850, US Phone: +1-888-267-4436 https://www.origene.com techsupport@origene.com EU: info-de@origene.com

CN: techsupport@origene.cn



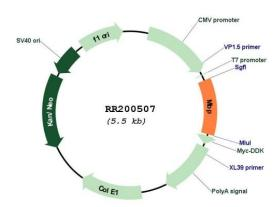
Cloning Scheme:





^{*} The last codon before the Stop codon of the ORF

Plasmid Map:



ACCN: NM_001025289

ORF Size: 591 bp

OTI Disclaimer: The molecular sequence of this clone aligns with the gene accession number as a point of

reference only. However, individual transcript sequences of the same gene can differ through naturally occurring variations (e.g. polymorphisms), each with its own valid existence. This clone is substantially in agreement with the reference, but a complete review of all prevailing

variants is recommended prior to use. More info

OTI Annotation: This clone was engineered to express the complete ORF with an expression tag. Expression

varies depending on the nature of the gene.

Components: The ORF clone is ion-exchange column purified and shipped in a 2D barcoded Matrix tube

containing 10ug of transfection-ready, dried plasmid DNA (reconstitute with 100 ul of water).



Reconstitution Method:

- 1. Centrifuge at 5,000xg for 5min.
- 2. Carefully open the tube and add 100ul of sterile water to dissolve the DNA.
- 3. Close the tube and incubate for 10 minutes at room temperature.
- 4. Briefly vortex the tube and then do a quick spin (less than 5000xg) to concentrate the liquid at the bottom.
- 5. Store the suspended plasmid at -20°C. The DNA is stable for at least one year from date of shipping when stored at -20°C.

RefSeq: <u>NM 001025289.1</u>, <u>NP 001020460.1</u>

 RefSeq Size:
 1495 bp

 RefSeq ORF:
 594 bp

 Locus ID:
 24547

 Cytogenetics:
 18q12.3

 MW:
 21.3 kDa

Gene Summary:

The protein encoded by the classic Mbp gene is a major constituent of the myelin sheath of oligodendrocytes and Schwann cells in the nervous system. However, Mbp-related transcripts are also present in the bone marrow and the immune system. These mRNAs arise from the long Mbp gene (otherwise called "Golli-Mbp") that contains 3 additional exons located upstream of the classic Mbp exons. Alternative splicing from the Golli and the Mbp transcription start sites gives rise to 2 sets of Mbp-related transcripts and gene products. The Golli mRNAs contain 3 exons unique to Golli-Mbp, spliced in-frame to 1 or more Mbp exons. They encode hybrid proteins that have N-terminal Golli aa sequence linked to Mbp aa sequence. The second family of transcripts contain only Mbp exons and produce the well characterized myelin basic proteins. This complex gene structure is conserved among species suggesting that the Mbp transcription unit is an integral part of the Golli transcription unit and that this arrangement is important for the function and/or regulation of these genes. Mutation of the Mbp gene is associated with the 'shiverer' and 'myelin deficient' phenotypes in mouse. [provided by RefSeq, Jul 2008]