

Product datasheet for RG232316

OriGene Technologies, Inc.

9620 Medical Center Drive, Ste 200 Rockville, MD 20850, US Phone: +1-888-267-4436 https://www.origene.com techsupport@origene.com EU: info-de@origene.com CN: techsupport@origene.cn

ST3GAL3 (NM_001270461) Human Tagged ORF Clone

Product data:

Product Type: Expression Plasmids

Product Name: ST3GAL3 (NM_001270461) Human Tagged ORF Clone

Tag: TurboGFP Symbol: ST3GAL3

Synonyms: DEE15; EIEE15; MRT12; SIAT6; ST3GALII; ST3Gal III; ST3GalIII; ST3N

Mammalian Cell

Selection:

Neomycin

Vector: pCMV6-AC-GFP (PS100010)

E. coli Selection: Ampicillin (100 ug/mL)

ORF Nucleotide >RG232316 representing NM_001270461
Sequence: Red=Cloning site Blue=ORF Green=Tags(s)

 ${\tt TTTTGTAATACGACTCACTATAGGGCGGCCGGGAATTCGTCGACTGGATCCGGTACCGAGGAGATCTGCC}$

GCCGCGATCGCC

AAGCAGTGGCATC

ACGCGTACGCGGCCGCTCGAG - GFP Tag - GTTTAA





Protein Sequence: >RG232316 representing NM_001270461

Red=Cloning site Green=Tags(s)


MGLLVFVRNLLLALCLFLVLGFLYYSAWKLHLLQWEEDSKYDRLGFLLNLDSKLPAELATKYANFSEGAC KPGYASALMTAIFPRFSKPAPMFLDDSFRKWARIREFVPPFGIKGQDNLIKAILSVTKEYRLTPALDSLR CRRCIIVGNGGVLANKSLGSRIDDYDIVVRLNSAPVKGFEKDVGSKTTLRITYPEGAMQRPEQYERDSLF VLAGFKWQDFKWLKYIVYKERVSWTHNIQREKEFLRKLVKARVITDLSSGI

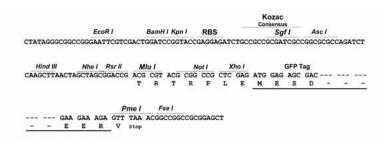
TRTRPLE - GFP Tag - V

Restriction Sites:

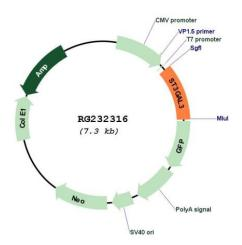
Sgfl-Mlul

Cloning Scheme:





Plasmid Map:



ACCN: NM_001270461

ORF Size: 783 bp



ST3GAL3 (NM_001270461) Human Tagged ORF Clone - RG232316

OTI Disclaimer: The molecular sequence of this clone aligns with the gene accession number as a point of

> reference only. However, individual transcript sequences of the same gene can differ through naturally occurring variations (e.g. polymorphisms), each with its own valid existence. This clone is substantially in agreement with the reference, but a complete review of all prevailing

variants is recommended prior to use. More info

OTI Annotation: This clone was engineered to express the complete ORF with an expression tag. Expression

varies depending on the nature of the gene.

Components: The ORF clone is ion-exchange column purified and shipped in a 2D barcoded Matrix tube

containing 10ug of transfection-ready, dried plasmid DNA (reconstitute with 100 ul of water).

Reconstitution Method: 1. Centrifuge at 5,000xg for 5min.

2. Carefully open the tube and add 100ul of sterile water to dissolve the DNA.

3. Close the tube and incubate for 10 minutes at room temperature.

4. Briefly vortex the tube and then do a quick spin (less than 5000xg) to concentrate the liquid

at the bottom.

5. Store the suspended plasmid at -20°C. The DNA is stable for at least one year from date of

shipping when stored at -20°C.

NM 001270461.3 RefSeq:

RefSeq Size: 1952 bp RefSeq ORF: 786 bp 6487 Locus ID: **UniProt ID:** Q11203

Cytogenetics:

1p34.1 **Protein Families:** Secreted Protein, Transmembrane

Protein Pathways: Glycosphingolipid biosynthesis - lacto and neolacto series, Keratan sulfate biosynthesis,

Metabolic pathways

The protein encoded by this gene is a type II membrane protein that catalyzes the transfer of **Gene Summary:**

> sialic acid from CMP-sialic acid to galactose-containing substrates. The encoded protein is normally found in the Golgi apparatus but can be proteolytically processed to a soluble form. This protein is a member of glycosyltransferase family 29. Mutations in this gene have been associated with a form of autosomal recessive nonsymdromic cognitive disability as well as infantile epileptic encephalopathy. Multiple transcript variants encoding several different

isoforms have been found for this gene. [provided by RefSeq, Jul 2017]