

Product datasheet for RG223951

SCN4B (NM_174934) Human Tagged ORF Clone

Product data:

Product Type: Expression Plasmids

Product Name: SCN4B (NM_174934) Human Tagged ORF Clone

Tag: TurboGFP

Symbol: SCN4B

Synonyms: ATFB17; LQT10; Navbeta4

Mammalian Cell Nec

Selection:

Neomycin

Vector: pCMV6-AC-GFP (PS100010)

E. coli Selection: Ampicillin (100 ug/mL)

ORF Nucleotide >RG223951 representing NM_174934

Sequence: Red=Cloning site Blue=ORF Green=Tags(s)

TTTTGTAATACGACTCACTATAGGGCGGCCGGGAATTCGTCGACTGGATCCGGTACCGAGGAGATCTGCC

GCCGCGATCGCC

ATGCCCGGGGCTGGGGACGGAGGCAAAGCCCCGGCGAGATGGCTGGGCACTGGGCTTTTGGGCCTCTTCC
TGCTCCCCGTAACCCTGTCGCTGGAGGTGTCTGTGGGAAAGGCCACCGACATCTACGCTGTCAATGGCAC
GGAGATCCTGCTGCCCTGCACCTTCTCCAGCTGCTTTGGCTTCGAGGACCTCCACTTCCGGTGGACCTAC
AACAGCAGTGACGCATTCAAGATTCTCATAGAGGGGACTGTGAAGAATGAGAAGTCTGACCCCAAGGTGA
CGTTGAAAGACGATGACCGCATCACTCTGGTAGGCTCTACTAAGGAGAAGATGAACAACATTTCCATTGT
GCTGAGGGACCTGGAGTTCAGCGACACGGGCAAATACACCTGCCATGTGAAGAACCCCAAGGAGAATAAT
CTCCAGCACCACGCCACCATCTTCCTCCAAGTCGTTGATAGACTGGAAGAAGTGGACAACACAGTGACAC
TCATCATCCTGGCTGTCGTGGGCGGGGTCATCGGGCTCCTCATCCTCATCCTGCTGATCAAGAAACTCAT
CATCTTCATCCTGAAGAAGAACTCGGGAGAAGAAGAAGAAGAAGTGCTCCTCGGGGAATGACAAC

ACGGAGAACGGCTTGCCTGGCTCCAAGGCAGAGGAGAAACCACCTTCAAAAGTG

ACGCGTACGCGGCCGCTCGAG - GFP Tag - GTTTAA



OriGene Technologies, Inc. 9620 Medical Center Drive, Ste 200

CN: techsupport@origene.cn

Rockville, MD 20850, US Phone: +1-888-267-4436 https://www.origene.com techsupport@origene.com EU: info-de@origene.com



Protein Sequence: >RG223951 representing NM_174934

Red=Cloning site Green=Tags(s)

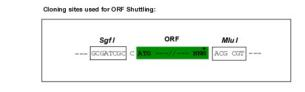
MPGAGDGGKAPARWLGTGLLGLFLLPVTLSLEVSVGKATDIYAVNGTEILLPCTFSSCFGFEDLHFRWTY NSSDAFKILIEGTVKNEKSDPKVTLKDDDRITLVGSTKEKMNNISIVLRDLEFSDTGKYTCHVKNPKENN LQHHATIFLQVVDRLEEVDNTVTLIILAVVGGVIGLLILILLIKKLIIFILKKTREKKKECLVSSSGNDN TENGLPGSKAEEKPPSKV

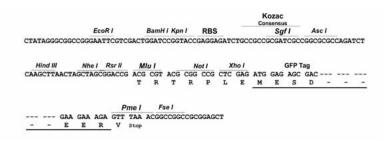
TRTRPLE - GFP Tag - V

Restriction Sites:

Sgfl-Mlul

Cloning Scheme:





ACCN: NM_174934

ORF Size: 684 bp

OTI Disclaimer: Due to the inherent nature of this plasmid, standard methods to replicate additional amounts

of DNA in E. coli are highly likely to result in mutations and/or rearrangements. Therefore, OriGene does not guarantee the capability to replicate this plasmid DNA. Additional amounts of DNA can be purchased from OriGene with batch-specific, full-sequence verification at a reduced cost. Please contact our customer care team at customercom or by

calling 301.340.3188 option 3 for pricing and delivery.

The molecular sequence of this clone aligns with the gene accession number as a point of reference only. However, individual transcript sequences of the same gene can differ through naturally occurring variations (e.g. polymorphisms), each with its own valid existence. This clone is substantially in agreement with the reference, but a complete review of all prevailing variants is recommended prior to use. More info

variants is recommended prior to use. More info

OTI Annotation: This clone was engineered to express the complete ORF with an expression tag. Expression

varies depending on the nature of the gene.



Components: The ORF clone is ion-exchange column purified and shipped in a 2D barcoded Matrix tube

containing 10ug of transfection-ready, dried plasmid DNA (reconstitute with 100 ul of water).

Reconstitution Method: 1. Centrifuge at 5,000xg for 5min.

2. Carefully open the tube and add 100ul of sterile water to dissolve the DNA.

3. Close the tube and incubate for 10 minutes at room temperature.

4. Briefly vortex the tube and then do a quick spin (less than 5000xg) to concentrate the liquid

at the bottom.

5. Store the suspended plasmid at -20°C. The DNA is stable for at least one year from date of

shipping when stored at -20°C.

RefSeq: NM 174934.4

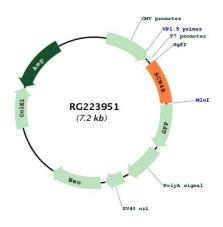
RefSeq Size: 4489 bp
RefSeq ORF: 687 bp
Locus ID: 6330
UniProt ID: Q8IWT1
Cytogenetics: 11q23.3

Protein Families: Ion Channels: Sodium, Transmembrane

Gene Summary: The protein encoded by this gene is one of several sodium channel beta subunits. These

subunits interact with voltage-gated alpha subunits to change sodium channel kinetics. The encoded transmembrane protein forms interchain disulfide bonds with SCN2A. Defects in this gene are a cause of long QT syndrome type 10 (LQT10). Three protein-coding and one non-coding transcript variant have been found for this gene.[provided by RefSeq, Mar 2009]

Product images:



Circular map for RG223951