

# **Product datasheet for RG215424**

### 9620 Medical Center Drive, Ste 200 Rockville, MD 20850, US Phone: +1-888-267-4436 https://www.origene.com techsupport@origene.com EU: info-de@origene.com CN: techsupport@origene.cn

OriGene Technologies, Inc.

## ATP6V1G2 (NM 130463) Human Tagged ORF Clone

**Product data:** 

**Product Type:** Expression Plasmids

Product Name: ATP6V1G2 (NM\_130463) Human Tagged ORF Clone

Tag: TurboGFP Symbol: ATP6V1G2

Synonyms: ATP6G; ATP6G2; NG38; VMA10

Mammalian Cell Neomycin

Selection:

**Vector:** pCMV6-AC-GFP (PS100010)

E. coli Selection: Ampicillin (100 ug/mL)

ORF Nucleotide >RG215424 representing NM\_130463

Sequence: Red=Cloning site Blue=ORF Green=Tags(s)

TTTTGTAATACGACTCACTATAGGGCGGCCGGGAATTCGTCGACTGGATCCGGTACCGAGGAGATCTGCC

GCCGCGATCGCC

ATGGCCAGTCAGTCCCAAGGTATCCAGCAGCTTCTGCAAGCTGAGAAGCGGGCAGCTGAGAAGGTGGCAGATGCCAGAAAAGAGGAAGGCCCGGCGACTGAAGCAGGCAAAGGAGGAGGCACAGATGGAGGTGGAGCAATACCGCAGAGAGCAGCAGCAGCAGCAGGCGCCATGGGCTCCCAGGGGAACCTGTCTGCTGAGGTGGAGCAGGCTACAAGGCGCCAGGTGCAGGGCATGCAGAGCTCCCAGCAGAGAAACCGAGAGCGCTGCTCGCCCCAGCTTCTTGGCATCTGCCTGGCCCCAGCTCCCCCAACTACCGGATTTC

TGCC

ACGCGTACGCGGCCGCTCGAG - GFP Tag - GTTTAA

**Protein Sequence:** >RG215424 representing NM\_130463

Red=Cloning site Green=Tags(s)

MASQSQGIQQLLQAEKRAAEKVADARKRKARRLKQAKEEAQMEVEQYRREREHEFQSKQQAAMGSQGNLS

AEVEQATRRQVQGMQSSQQRNRERVLAQLLGMVCDVRPQVHPNYRISA

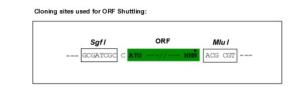
TRTRPLE - GFP Tag - V

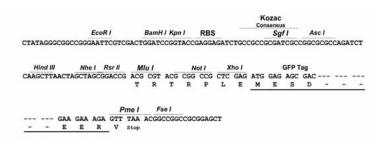
**Restriction Sites:** Sgfl-Mlul



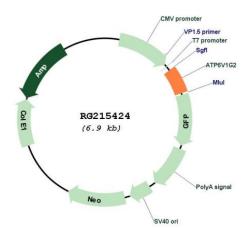


#### **Cloning Scheme:**





## Plasmid Map:



**ACCN:** NM\_130463

ORF Size: 354 bp

**OTI Disclaimer:** The molecular sequence of this clone aligns with the gene accession number as a point of

reference only. However, individual transcript sequences of the same gene can differ through naturally occurring variations (e.g. polymorphisms), each with its own valid existence. This clone is substantially in agreement with the reference, but a complete review of all prevailing

variants is recommended prior to use. More info

## ATP6V1G2 (NM\_130463) Human Tagged ORF Clone - RG215424

OTI Annotation: This clone was engineered to express the complete ORF with an expression tag. Expression

varies depending on the nature of the gene.

**Components:** The ORF clone is ion-exchange column purified and shipped in a 2D barcoded Matrix tube

containing 10ug of transfection-ready, dried plasmid DNA (reconstitute with 100 ul of water).

**Reconstitution Method:** 1. Centrifuge at 5,000xg for 5min.

2. Carefully open the tube and add 100ul of sterile water to dissolve the DNA.

3. Close the tube and incubate for 10 minutes at room temperature.

4. Briefly vortex the tube and then do a quick spin (less than 5000xg) to concentrate the liquid

at the bottom.

5. Store the suspended plasmid at -20°C. The DNA is stable for at least one year from date of

shipping when stored at -20°C.

**RefSeq:** <u>NM 130463.4</u>

RefSeq Size:1603 bpRefSeq ORF:357 bpLocus ID:534

UniProt ID: <u>O95670</u>

Cytogenetics: 6p21.33

Domains: V-ATPase G

**Protein Pathways:** Epithelial cell signaling in Helicobacter pylori infection, Metabolic pathways, Oxidative

phosphorylation, Vibrio cholerae infection

**Gene Summary:** This gene encodes a component of vacuolar ATPase (V-ATPase), a multisubunit enzyme that

mediates acidification of intracellular compartments of eukaryotic cells. V-ATPase dependent acidification is necessary for such intracellular processes as protein sorting, zymogen activation, receptor-mediated endocytosis, and synaptic vesicle proton gradient generation. V-ATPase is composed of a cytosolic V1 domain and a transmembrane V0 domain. The V1 domain consists of three A and three B subunits, two G subunits plus the C, D, E, F, and H

subunits. The V1 domain contains the ATP catalytic site. The V0 domain consists of five different subunits: a, c, c', c'', and d. Additional isoforms of many of the V1 and V0 subunit proteins are encoded by multiple genes or alternatively spliced transcript variants. This encoded protein is one of three V1 domain G subunit proteins. This gene had previous gene symbols of ATP6G and ATP6G2. Alternatively spliced transcript variants encoding different isoforms have been described. Read-through transcription also exists between this gene and

the downstream DEAD (Asp-Glu-Ala-Asp) box polypeptide 39B (DDX39B) gene. [provided by

RefSeq, Feb 2011]