

Product datasheet for RG215334

NDUFV3 (NM 001001503) Human Tagged ORF Clone

Product data:

Product Type: Expression Plasmids

Product Name: NDUFV3 (NM_001001503) Human Tagged ORF Clone

Tag: TurboGFP Symbol: NDUFV3

Synonyms: CI-9KD; CI-10k

Mammalian Cell Neomycin

Selection:

Vector: pCMV6-AC-GFP (PS100010)

E. coli Selection: Ampicillin (100 ug/mL)

ORF Nucleotide >RG215334 representing NM_001001503
Sequence: Red=Cloning site Blue=ORF Green=Tags(s)

TTTTGTAATACGACTCACTATAGGGCGGCCGGGAATTCGTCGACTGGATCCGGTACCGAGGAGATCTGCC

GCCGCGATCGCC

ATGGCTGCCCCGTGTTTGCTGCGGCAAGGACGAGCCGGGGCGCTGAAGACTATGCTCCAGGAAGCCCAGG TGTTTCGAGGACTTGCTTCTACGGTTTCTTTGTCTGCGGAATCAGGGAAGAGTGAAAAGGGTCAGCCACA GAATTCCAAGAAGCAAAGTCCACCAAAAAAAGCCAGCCCCAGTGCCTGAGCCGTTTGACAACACTACC TACAAGAACCTGCAGCATCATGACTACAGCACGTACACCTTCTTAGACCTCAACCTCGAACTCTCAAAAT

TCAGGATGCCTCAGCCCTCCTCAGGCCGGGAGTCACCTCGACAC

ACGCGTACGCGGCCGCTCGAG - GFP Tag - GTTTAA

Protein Sequence: >RG215334 representing NM_001001503

Red=Cloning site Green=Tags(s)

MAAPCLLRQGRAGALKTMLQEAQVFRGLASTVSLSAESGKSEKGQPQNSKKQSPPKKPAPVPAEPFDNTT

YKNLQHHDYSTYTFLDLNLELSKFRMPQPSSGRESPRH

TRTRPLE - GFP Tag - V

Restriction Sites: Sgfl-Mlul



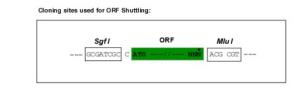
OriGene Technologies, Inc. 9620 Medical Center Drive, Ste 200

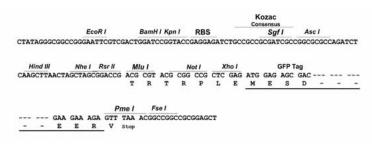
CN: techsupport@origene.cn

Rockville, MD 20850, US Phone: +1-888-267-4436 https://www.origene.com techsupport@origene.com EU: info-de@origene.com

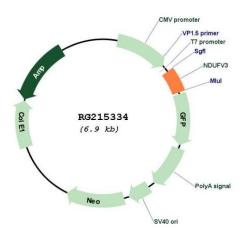


Cloning Scheme:





Plasmid Map:



ACCN: NM_001001503

ORF Size: 324 bp

OTI Disclaimer: The molecular sequence of this clone aligns with the gene accession number as a point of

reference only. However, individual transcript sequences of the same gene can differ through naturally occurring variations (e.g. polymorphisms), each with its own valid existence. This clone is substantially in agreement with the reference, but a complete review of all prevailing

variants is recommended prior to use. More info



NDUFV3 (NM_001001503) Human Tagged ORF Clone - RG215334

OTI Annotation: This clone was engineered to express the complete ORF with an expression tag. Expression

varies depending on the nature of the gene.

Components: The ORF clone is ion-exchange column purified and shipped in a 2D barcoded Matrix tube

containing 10ug of transfection-ready, dried plasmid DNA (reconstitute with 100 ul of water).

Reconstitution Method: 1. Centrifuge at 5,000xg for 5min.

2. Carefully open the tube and add 100ul of sterile water to dissolve the DNA.

3. Close the tube and incubate for 10 minutes at room temperature.

4. Briefly vortex the tube and then do a quick spin (less than 5000xg) to concentrate the liquid

at the bottom.

5. Store the suspended plasmid at -20°C. The DNA is stable for at least one year from date of

shipping when stored at -20°C.

RefSeq: <u>NM 001001503.2</u>

 RefSeq Size:
 1056 bp

 RefSeq ORF:
 327 bp

 Locus ID:
 4731

 UniProt ID:
 P56181

Cytogenetics:

Protein Pathways: Alzheimer's disease, Huntington's disease, Metabolic pathways, Oxidative phosphorylation,

Parkinson's disease

21q22.3

Gene Summary: The protein encoded by this gene is one of at least forty-one subunits that make up the

NADH-ubiquinone oxidoreductase complex. This complex is part of the mitochondrial respiratory chain and serves to catalyze the rotenone-sensitive oxidation of NADH and the

reduction of ubiquinone. The encoded protein is one of three proteins found in the

flavoprotein fraction of the complex. The specific function of the encoded protein is unknown. Two transcript variants encoding different isoforms have been found for this gene. [provided

by RefSeq, Jul 2008]