

# Product datasheet for RG205653

## C1QA (NM\_015991) Human Tagged ORF Clone

### **Product data:**

#### OriGene Technologies, Inc.

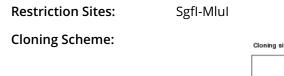
9620 Medical Center Drive, Ste 200 Rockville, MD 20850, US Phone: +1-888-267-4436 https://www.origene.com techsupport@origene.com EU: info-de@origene.com CN: techsupport@origene.cn

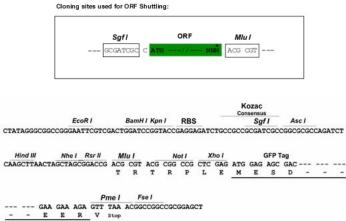
Expression Plasmids
C1QA (NM_015991) Human Tagged ORF Clone
TurboGFP
C1QA
Neomycin
pCMV6-AC-GFP (PS100010)
Ampicillin (100 ug/mL)
<pre>&gt;RG205653 representing NM_015991 Red=Cloning site Blue=ORF Green=Tags(s)</pre>
TTTTGTAATACGACTCACTATAGGGCGGCCGGGAATTCGTCGACTGGATCCGGTACCGAGGAGATCTGCC GCC <mark>GCGATCGC</mark> C
ATGGAGGGTCCCCGGGGATGGCTGGTGCTCTGTGTGCTGGCCATATCGCTGGCCTCTATGGTGACCGAGG ACTTGTGCCGAGCACCAGACGGGAAGAAAGGGGAGGCAGGAAGACCTGGCAGACGGGGGGGG
<pre>&gt;RG205653 representing NM_015991 Red=Cloning site Green=Tags(s) MEGPRGWLVLCVLAISLASMVTEDLCRAPDGKKGEAGRPGRRGRPGLKGEQGEPGAPGIRTGIQGLKGDQ GEPGPSGNPGKVGYPGPSGPLGARGIPGIKGTKGSPGNIKDQPRPAFSAIRRNPPMGGNVVIFDTVITNQ EEPYQNHSGRFVCTVPGYYYFTFQVLSQWEICLSIVSSSRGQVRRSLGFCDTTNKGLFQVVSGGMVLQLQ QGDQVWVEKDPKKGHIYQGSEADSVFSGFLIFPSA TRTRPLE - GFP Tag - V</pre>



This product is to be used for laboratory only. Not for diagnostic or therapeutic use. ©2023 OriGene Technologies, Inc., 9620 Medical Center Drive, Ste 200, Rockville, MD 20850, US

# **ORIGENE** C1QA (NM\_015991) Human Tagged ORF Clone – RG205653



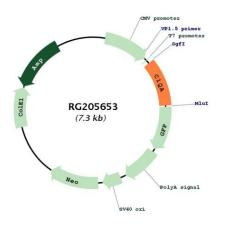


ACCN:	NM_015991
ORF Size:	735 bp
OTI Disclaimer:	The molecular sequence of this clone aligns with the gene accession number as a point of reference only. However, individual transcript sequences of the same gene can differ through naturally occurring variations (e.g. polymorphisms), each with its own valid existence. This clone is substantially in agreement with the reference, but a complete review of all prevailing variants is recommended prior to use. <u>More info</u>
OTI Annotation:	This clone was engineered to express the complete ORF with an expression tag. Expression varies depending on the nature of the gene.
Components:	The ORF clone is ion-exchange column purified and shipped in a 2D barcoded Matrix tube containing 10ug of transfection-ready, dried plasmid DNA (reconstitute with 100 ul of water).
Reconstitution Method:	<ol> <li>Centrifuge at 5,000xg for 5min.</li> <li>Carefully open the tube and add 100ul of sterile water to dissolve the DNA.</li> <li>Close the tube and incubate for 10 minutes at room temperature.</li> <li>Briefly vortex the tube and then do a quick spin (less than 5000xg) to concentrate the liquid at the bottom.</li> <li>Store the suspended plasmid at -20°C. The DNA is stable for at least one year from date of shipping when stored at -20°C.</li> </ol>
RefSeq:	<u>NM 015991.1, NP 057075.1</u>
RefSeq Size:	1098 bp
RefSeq ORF:	738 bp
Locus ID:	712
UniProt ID:	<u>P02745</u>

This product is to be used for laboratory only. Not for diagnostic or therapeutic use. ©2023 OriGene Technologies, Inc., 9620 Medical Center Drive, Ste 200, Rockville, MD 20850, US

	C1QA (NM_015991) Human Tagged ORF Clone – RG205653
Cytogenetics:	1p36.12
Domains:	C1Q, Collagen
Protein Families:	Secreted Protein
Protein Pathway	s: Complement and coagulation cascades, Prion diseases, Systemic lupus erythematosus
Gene Summary:	This gene encodes the A-chain polypeptide of serum complement subcomponent C1q, which associates with C1r and C1s to yield the first component of the serum complement system. C1q deficiency is associated with lupus erythematosus and glomerulonephritis. C1q is composed of 18 polypeptide chains which include 6 A-chains, 6 B-chains, and 6 C-chains. Each chain contains an N-terminal collagen-like region and a C-terminal C1q globular domain. Alternate splicing results in multiple transcript variants. [provided by RefSeq, Nov 2016]

# Product images:



Circular map for RG205653

This product is to be used for laboratory only. Not for diagnostic or therapeutic use. ©2023 OriGene Technologies, Inc., 9620 Medical Center Drive, Ste 200, Rockville, MD 20850, US