

Product datasheet for RC228743L2

9620 Medical Center Drive, Ste 200 Rockville, MD 20850, US Phone: +1-888-267-4436

OriGene Technologies, Inc.

https://www.origene.com techsupport@origene.com EU: info-de@origene.com CN: techsupport@origene.cn

MAFF (NM_001161572) Human Tagged Lenti ORF Clone

Product data:

Product Type: Expression Plasmids

Product Name: MAFF (NM_001161572) Human Tagged Lenti ORF Clone

Tag: mGFP Symbol: MAFF

Synonyms: hMafF; U-MAF

Mammalian Cell None

Selection:

Vector: pLenti-C-mGFP (PS100071)

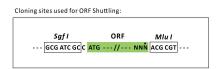
E. coli Selection: Chloramphenicol (34 ug/mL)

ORF Nucleotide The ORF insert of this clone is exactly the same as(RC228743).

Sequence:

Restriction Sites: Sgfl-Mlul

Cloning Scheme:





^{*} The last codon before the Stop codon of the ORF.

ACCN: NM_001161572

ORF Size: 492 bp





MAFF (NM_001161572) Human Tagged Lenti ORF Clone - RC228743L2

OTI Disclaimer: The molecular sequence of this clone aligns with the gene accession number as a point of

reference only. However, individual transcript sequences of the same gene can differ through naturally occurring variations (e.g. polymorphisms), each with its own valid existence. This clone is substantially in agreement with the reference, but a complete review of all prevailing

variants is recommended prior to use. More info

OTI Annotation: This clone was engineered to express the complete ORF with an expression tag. Expression

varies depending on the nature of the gene.

Components: The ORF clone is ion-exchange column purified and shipped in a 2D barcoded Matrix tube

containing 10ug of transfection-ready, dried plasmid DNA (reconstitute with 100 ul of water).

Reconstitution Method: 1. Centrifuge at 5,000xg for 5min.

2. Carefully open the tube and add 100ul of sterile water to dissolve the DNA.

3. Close the tube and incubate for 10 minutes at room temperature.

4. Briefly vortex the tube and then do a quick spin (less than 5000xg) to concentrate the liquid

at the bottom.

5. Store the suspended plasmid at -20°C. The DNA is stable for at least one year from date of

shipping when stored at -20°C.

RefSeq: <u>NM 001161572.1</u>, <u>NP 001155044.1</u>

RefSeq Size: 2476 bp
RefSeq ORF: 495 bp
Locus ID: 23764
UniProt ID: Q9ULX9
Cytogenetics: 22q13.1

Protein Families: Druggable Genome, Transcription Factors

MW: 17.8 kDa

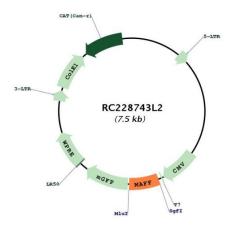
Gene Summary: The protein encoded by this gene is a basic leucine zipper (bZIP) transcription factor that lacks

a transactivation domain. It is known to bind the US-2 DNA element in the promoter of the oxytocin receptor (OTR) gene and most likely heterodimerizes with other leucine zipper-containing proteins to enhance expression of the OTR gene during term pregnancy. The encoded protein can also form homodimers, and since it lacks a transactivation domain, the homodimer may act as a repressor of transcription. This gene may also be involved in the cellular stress response. Multiple transcript variants encoding two different isoforms have

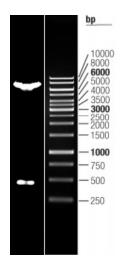
been found for this gene. [provided by RefSeq, Jun 2009]



Product images:



Circular map for RC228743L2



Double digestion of RC228743L2 using Sgfl and Mlul $\,$