

Product datasheet for RC212139L1

Rockville, MD 20850, US Phone: +1-888-267-4436 https://www.origene.com

OriGene Technologies, Inc. 9620 Medical Center Drive, Ste 200

techsupport@origene.com EU: info-de@origene.com CN: techsupport@origene.cn

RIOK3 (NM_003831) Human Tagged Lenti ORF Clone

Product data:

Product Type: Expression Plasmids

Product Name: RIOK3 (NM_003831) Human Tagged Lenti ORF Clone

Tag: Myc-DDK

Symbol: RIOK3

Synonyms: SUDD

Mammalian Cell None

Selection:

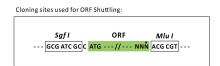
Vector:pLenti-C-Myc-DDK (PS100064)E. coli Selection:Chloramphenicol (34 ug/mL)

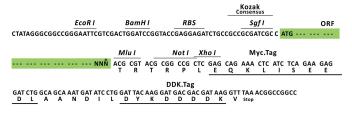
ORF Nucleotide The ORF insert of this clone is exactly the same as(RC212139).

Sequence:

Restriction Sites: Sgfl-Mlul

Cloning Scheme:



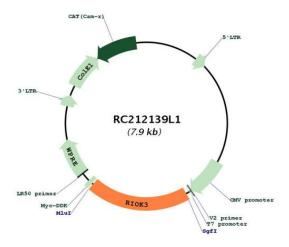


st The last codon before the Stop codon of the ORF.





Plasmid Map:



ACCN: NM_003831 **ORF Size:** 1557 bp

OTI Disclaimer: Due to the inherent nature of this plasmid, standard methods to replicate additional amounts

of DNA in E. coli are highly likely to result in mutations and/or rearrangements. Therefore, OriGene does not guarantee the capability to replicate this plasmid DNA. Additional amounts of DNA can be purchased from OriGene with batch-specific, full-sequence verification at a reduced cost. Please contact our customer care team at customercom or by

calling 301.340.3188 option 3 for pricing and delivery.

The molecular sequence of this clone aligns with the gene accession number as a point of reference only. However, individual transcript sequences of the same gene can differ through naturally occurring variations (e.g. polymorphisms), each with its own valid existence. This clone is substantially in agreement with the reference, but a complete review of all prevailing

variants is recommended prior to use. More info

OTI Annotation: This clone was engineered to express the complete ORF with an expression tag. Expression

varies depending on the nature of the gene.

Components: The ORF clone is ion-exchange column purified and shipped in a 2D barcoded Matrix tube

containing 10ug of transfection-ready, dried plasmid DNA (reconstitute with 100 ul of water).



RIOK3 (NM_003831) Human Tagged Lenti ORF Clone - RC212139L1

Reconstitution Method: 1. Centrifuge at 5,000xg for 5min.

2. Carefully open the tube and add 100ul of sterile water to dissolve the DNA.

3. Close the tube and incubate for 10 minutes at room temperature.

4. Briefly vortex the tube and then do a quick spin (less than 5000xg) to concentrate the liquid

at the bottom.

5. Store the suspended plasmid at -20°C. The DNA is stable for at least one year from date of

shipping when stored at -20°C.

RefSeq: <u>NM 003831.3</u>

 RefSeq Size:
 4035 bp

 RefSeq ORF:
 1560 bp

 Locus ID:
 8780

 UniProt ID:
 014730

Cytogenetics: 18q11.2

Domains: RIO

Protein Families: Druggable Genome, Protein Kinase

MW: 59.5 kDa

Gene Summary: This gene was first identified by the similarity of its product to the Aspergillus nidulans SUDD

protein. This gene is now recognized as a member of the right open reading frame (RIO) kinase gene family. This gene encodes a serine/threonine kinase that localizes to the cytoplasm and plays a role in the processing of the pre-40 S ribosomal subunit. Alternative

splicing results in multiple transcript variants. [provided by RefSeq, Jan 2017]