

Product datasheet for RC212015L1

DISC1 (NM_018662) Human Tagged Lenti ORF Clone

Product data:

Product Type: Expression Plasmids

Product Name: DISC1 (NM_018662) Human Tagged Lenti ORF Clone

Tag: Myc-DDK

Symbol: DISC1

Synonyms: C1orf136; SCZD9

Mammalian Cell None

Selection:

Vector:pLenti-C-Myc-DDK (PS100064)E. coli Selection:Chloramphenicol (34 ug/mL)

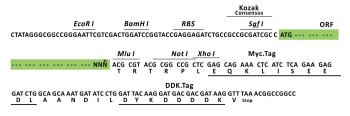
ORF Nucleotide The ORF insert of this clone is exactly the same as(RC212015).

Sequence:

Restriction Sites: Sgfl-Mlul

Cloning Scheme:





^{*} The last codon before the Stop codon of the ORF.

ACCN: NM_018662

ORF Size: 2562 bp



OriGene Technologies, Inc. 9620 Medical Center Drive, Ste 200

CN: techsupport@origene.cn

Rockville, MD 20850, US Phone: +1-888-267-4436 https://www.origene.com techsupport@origene.com EU: info-de@origene.com



DISC1 (NM_018662) Human Tagged Lenti ORF Clone - RC212015L1

OTI Disclaimer: The molecular sequence of this clone aligns with the gene accession number as a point of

reference only. However, individual transcript sequences of the same gene can differ through naturally occurring variations (e.g. polymorphisms), each with its own valid existence. This clone is substantially in agreement with the reference, but a complete review of all prevailing

variants is recommended prior to use. More info

OTI Annotation: This clone was engineered to express the complete ORF with an expression tag. Expression

varies depending on the nature of the gene.

Components: The ORF clone is ion-exchange column purified and shipped in a 2D barcoded Matrix tube

containing 10ug of transfection-ready, dried plasmid DNA (reconstitute with 100 ul of water).

Reconstitution Method: 1. Centrifuge at 5,000xg for 5min.

2. Carefully open the tube and add 100ul of sterile water to dissolve the DNA.

3. Close the tube and incubate for 10 minutes at room temperature.

4. Briefly vortex the tube and then do a quick spin (less than 5000xg) to concentrate the liquid

at the bottom.

5. Store the suspended plasmid at -20°C. The DNA is stable for at least one year from date of

shipping when stored at -20°C.

RefSeq: <u>NM 018662.2</u>

RefSeq Size: 7069 bp
RefSeq ORF: 2565 bp
Locus ID: 27185
UniProt ID: Q9NRI5
Cytogenetics: 1q42.2

MW: 93.4 kDa

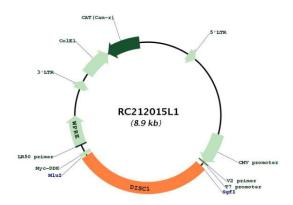
Gene Summary: This gene encodes a protein with multiple coiled coil motifs which is located in the nucleus,

cytoplasm and mitochondria. The protein is involved in neurite outgrowth and cortical development through its interaction with other proteins. This gene is disrupted in a t(1;11) (q42.1;q14.3) translocation which segregates with schizophrenia and related psychiatric disorders in a large Scottish family. Alternate transcriptional splice variants, encoding

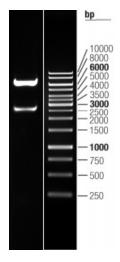
different isoforms, have been characterized. [provided by RefSeq, Jul 2008]



Product images:



Circular map for RC212015L1



Double digestion of RC212015L1 using Sgfl and Mlul $\,$