

## Product datasheet for RC211430L2

#### OriGene Technologies, Inc.

9620 Medical Center Drive, Ste 200 Rockville, MD 20850, US Phone: +1-888-267-4436 https://www.origene.com techsupport@origene.com EU: info-de@origene.com CN: techsupport@origene.cn

## CTIP2 (BCL11B) (NM\_138576) Human Tagged Lenti ORF Clone

#### **Product data:**

**Product Type:** Expression Plasmids

Product Name: CTIP2 (BCL11B) (NM\_138576) Human Tagged Lenti ORF Clone

Tag: mGFP Symbol: CTIP2

Synonyms: ATL1; ATL1-alpha; ATL1-beta; ATL1-delta; ATL1-gamma; CTIP-2; CTIP2; hRIT1-alpha; IDDFSTA;

IMD49; RIT1; ZNF856B

Mammalian Cell

Selection:

None

**Vector:** pLenti-C-mGFP (PS100071)

E. coli Selection: Chloramphenicol (34 ug/mL)

**ORF Nucleotide** 

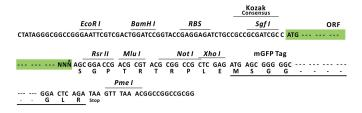
The ORF insert of this clone is exactly the same as(RC211430).

Sequence:

**Restriction Sites:** Sgfl-Rsrll

**Cloning Scheme:** 





<sup>\*</sup> The last codon before the Stop codon of the ORF.

**ACCN:** NM\_138576 **ORF Size:** 2682 bp





### CTIP2 (BCL11B) (NM\_138576) Human Tagged Lenti ORF Clone - RC211430L2

**OTI Disclaimer:** The molecular sequence of this clone aligns with the gene accession number as a point of

reference only. However, individual transcript sequences of the same gene can differ through naturally occurring variations (e.g. polymorphisms), each with its own valid existence. This clone is substantially in agreement with the reference, but a complete review of all prevailing

variants is recommended prior to use. More info

**OTI Annotation:** This clone was engineered to express the complete ORF with an expression tag. Expression

varies depending on the nature of the gene.

**Components:** The ORF clone is ion-exchange column purified and shipped in a 2D barcoded Matrix tube

containing 10ug of transfection-ready, dried plasmid DNA (reconstitute with 100 ul of water).

**Reconstitution Method:** 1. Centrifuge at 5,000xg for 5min.

2. Carefully open the tube and add 100ul of sterile water to dissolve the DNA.

3. Close the tube and incubate for 10 minutes at room temperature.

4. Briefly vortex the tube and then do a quick spin (less than 5000xg) to concentrate the liquid

at the bottom.

5. Store the suspended plasmid at -20°C. The DNA is stable for at least one year from date of

shipping when stored at -20°C.

**RefSeq:** <u>NM 138576.2</u>

 RefSeq Size:
 7816 bp

 RefSeq ORF:
 2685 bp

 Locus ID:
 64919

 UniProt ID:
 Q9C0K0

 Cytogenetics:
 14q32.2

**Protein Families:** Druggable Genome

**MW:** 95.3 kDa

**Gene Summary:** This gene encodes a C2H2-type zinc finger protein and is closely related to BCL11A, a gene

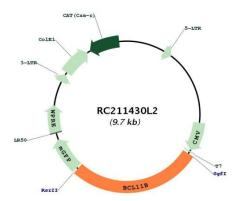
whose translocation may be associated with B-cell malignancies. Although the specific function of this gene has not been determined, the encoded protein is known to be a

transcriptional repressor, and is regulated by the NURD nucleosome remodeling and histone deacetylase complex. Four alternatively spliced transcript variants encoding distinct isoforms

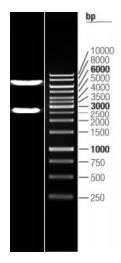
have been found for this gene. [provided by RefSeq, Aug 2013]



# **Product images:**



Circular map for RC211430L2



Double digestion of RC211430L2 using Sgfl and RsrII