

Product datasheet for RC210443

GSH2 (GSX2) (NM 133267) Human Tagged ORF Clone

Product data:

Product Type: Expression Plasmids

Product Name: GSH2 (GSX2) (NM_133267) Human Tagged ORF Clone

Tag: Myc-DDK

Symbol: GSH2

Synonyms: DMJDS2; GSH2

Mammalian Cell

Selection:

Neomycin

Vector:pCMV6-Entry (PS100001)E. coli Selection:Kanamycin (25 ug/mL)

ORF Nucleotide >RC210443 representing NM_133267

Sequence: Red=Cloning site Blue=ORF Green=Tags(s)

 ${\tt TTTTGTAATACGACTCACTATAGGGCGGCCGGGAATTCGTCGACTGGATCCGGTACCGAGGAGATCTGCC}$

GCCGCGATCGCC

ATGTCGCGCTCCTTCTATGTCGACTCGCTCATCATCAAGGACACCTCACGGCCTGCGCCCTCGCTGCCTG
AACCGCACCCCGGGCCGGATTTCTTCATCCCGCTTGGCATGCCGCCCCCATTGGTGATGTCCGTGTCCGG
CCCCGGCTGCCCGCAAGAGCGGCGCGTTCTGCGTTGCCCTCTCTGCGTCACTTCGCACCTGCAC
TCCTCTCGGGGGTCTGTGGGCCGCCGGCAGCGGGGGCCGCAGGGGCCGGGGGTTACCGGGGCCGGAGGCAGTG
GGGTGGCAGGGGCCGCAGGGGCACTGCCTCTGCTTAAGAGCCAGTTCTCTTCGGCTCCTGGGGACGCGCA
GTTTTGCCCGCGGGTGAACCATGCGCATCATCACCACCACCCGCCGCAGCACCACCATCACCATCATCAG
CCCCAGCAGCCTGGCTCGGCCGCGGCGGCGGCGGCAGCAGCACCACCACCACCATCACCATCAC
GGCACCCGCAGCACCACCACCTGTCTGCACCGCCACCACCACCAACGTGGCGGACCCGCGGAGATTCCA
CTGCCTCACCATGGGAGGCTCTGACGCCAGCCAGCTACCAATGGCAAGAGGATGAGGACGGCGTTCACT
AGCACGCAACTCCTGGAGCTGGAGAGAAATTCTCTTCCAACATGTACCTGTCTCGACTCCGGAGGATTG
AAATCGCCACTTACCTGAACCTGTCGGAGAAGCAGTGAAAATCTGGTTTCAGAACCGCCGAGTGAAGCA
CAAGAAGGAGGGGAAGGGCACGCAGAGGAACAGTCACGCGGGCTTCCACT
TACGCGCGCGCTCCGAGGATGAGAGACTCCCTGTCGCCGGCCTCAGCCAACGATGACAAGGAGATTTCCCCCT
TACGCGCGCGCTCCCGAGGATGAGAGCACTCCCTGTCCGCCGGCCTCAGCCAACGATGACAAGGAGATTTCCCCCT
TACGCGCGCGCTCCCGAGGATGAGAGCACTCCCTGTCGCCGGCCTCCAGCCAACGATGACAAGGAGATTTCCCCCT

ACGCGTACGCGGCCGCTCGAGCAGAAACTCATCTCAGAAGAGGATCTGGCAGCAAATGATATCCTGGATTACAAGGATGACGACGATAAGGTTTAA



OriGene Technologies, Inc. 9620 Medical Center Drive, Ste 200

CN: techsupport@origene.cn

Rockville, MD 20850, US Phone: +1-888-267-4436 https://www.origene.com techsupport@origene.com EU: info-de@origene.com



Protein Sequence: >RC210443 representing NM_133267

Red=Cloning site Green=Tags(s)

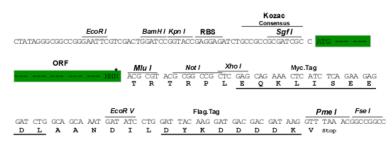
TRTRPLEOKLISEEDLAANDILDYKDDDDKV

Chromatograms: https://cdn.origene.com/chromatograms/mg3024 b06.zip

Restriction Sites: Sgfl-Mlul

Cloning Scheme:





^{*} The last codon before the Stop codon of the ORF

ACCN: NM 133267

ORF Size: 912 bp

OTI Disclaimer:

Due to the inherent nature of this plasmid, standard methods to replicate additional amounts of DNA in E. coli are highly likely to result in mutations and/or rearrangements. Therefore, OriGene does not guarantee the capability to replicate this plasmid DNA. Additional amounts of DNA can be purchased from OriGene with batch-specific, full-sequence verification at a reduced cost. Please contact our customer care team at custsupport@origene.com or by calling 301.340.3188 option 3 for pricing and delivery.

The molecular sequence of this clone aligns with the gene accession number as a point of reference only. However, individual transcript sequences of the same gene can differ through naturally occurring variations (e.g. polymorphisms), each with its own valid existence. This clone is substantially in agreement with the reference, but a complete review of all prevailing variants is recommended prior to use. <u>More info</u>



GSH2 (GSX2) (NM_133267) Human Tagged ORF Clone - RC210443

OTI Annotation: This clone was engineered to express the complete ORF with an expression tag. Expression

varies depending on the nature of the gene.

Components: The ORF clone is ion-exchange column purified and shipped in a 2D barcoded Matrix tube

containing 10ug of transfection-ready, dried plasmid DNA (reconstitute with 100 ul of water).

Reconstitution Method: 1. Centrifuge at 5,000xg for 5min.

2. Carefully open the tube and add 100ul of sterile water to dissolve the DNA.

3. Close the tube and incubate for 10 minutes at room temperature.

4. Briefly vortex the tube and then do a quick spin (less than 5000xg) to concentrate the liquid

at the bottom.

5. Store the suspended plasmid at -20°C. The DNA is stable for at least one year from date of

shipping when stored at -20°C.

RefSeq: <u>NM 133267.2</u>

 RefSeq Size:
 1262 bp

 RefSeq ORF:
 915 bp

 Locus ID:
 170825

 UniProt ID:
 Q9BZM3

 Cytogenetics:
 4q12

 MW:
 31.9 kDa

Gene Summary: During telencephalic development, causes ventralization of pallial progenitors and,

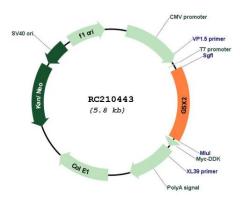
depending on the developmental stage, specifies different neuronal fates. At early stages, necessary and sufficient to correctly specify the ventral lateral ganglionic eminence (LGE) and

its major derivatives, the striatal projection neurons. At later stages, may specify LGE progenitors toward dorsal LGE fates, including olfactory bulb interneurons (By similarity). Transcription factor that binds 5'-CNAATTAG-3' DNA sequence.[UniProtKB/Swiss-Prot

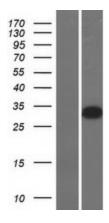
Function]



Product images:



Circular map for RC210443



Western blot validation of overexpression lysate (Cat# [LY408856]) using anti-DDK antibody (Cat# [TA50011-100]). Left: Cell lysates from untransfected HEK293T cells; Right: Cell lysates from HEK293T cells transfected with RC210443 using transfection reagent MegaTran 2.0 (Cat# [TT210002]).