

Product datasheet for RC204545L1

CYC1 (NM_001916) Human Tagged Lenti ORF Clone

Product data:

Product Type: Expression Plasmids

Product Name: CYC1 (NM_001916) Human Tagged Lenti ORF Clone

Tag: Myc-DDK

Symbol: CYC1

Synonyms: MC3DN6; UQCR4

Mammalian Cell None

Selection:

Vector:pLenti-C-Myc-DDK (PS100064)E. coli Selection:Chloramphenicol (34 ug/mL)

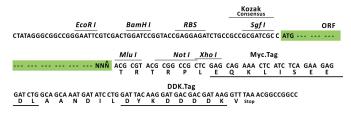
ORF Nucleotide The ORF insert of this clone is exactly the same as(RC204545).

Sequence:

Restriction Sites: Sgfl-Mlul

Cloning Scheme:





^{*} The last codon before the Stop codon of the ORF.

ACCN: NM_001916

ORF Size: 975 bp



OriGene Technologies, Inc. 9620 Medical Center Drive, Ste 200

CN: techsupport@origene.cn

Rockville, MD 20850, US Phone: +1-888-267-4436 https://www.origene.com techsupport@origene.com EU: info-de@origene.com



CYC1 (NM_001916) Human Tagged Lenti ORF Clone - RC204545L1

OTI Disclaimer: The molecular sequence of this clone aligns with the gene accession number as a point of

reference only. However, individual transcript sequences of the same gene can differ through naturally occurring variations (e.g. polymorphisms), each with its own valid existence. This clone is substantially in agreement with the reference, but a complete review of all prevailing

variants is recommended prior to use. More info

OTI Annotation: This clone was engineered to express the complete ORF with an expression tag. Expression

varies depending on the nature of the gene.

Components: The ORF clone is ion-exchange column purified and shipped in a 2D barcoded Matrix tube

containing 10ug of transfection-ready, dried plasmid DNA (reconstitute with 100 ul of water).

Reconstitution Method: 1. Centrifuge at 5,000xg for 5min.

2. Carefully open the tube and add 100ul of sterile water to dissolve the DNA.

3. Close the tube and incubate for 10 minutes at room temperature.

4. Briefly vortex the tube and then do a quick spin (less than 5000xg) to concentrate the liquid

at the bottom.

5. Store the suspended plasmid at -20°C. The DNA is stable for at least one year from date of

shipping when stored at -20°C.

RefSeq: <u>NM 001916.2</u>, <u>NP 001907.2</u>

 RefSeq Size:
 1251 bp

 RefSeq ORF:
 978 bp

 Locus ID:
 1537

 UniProt ID:
 P08574

Cytogenetics: 8q24.3

Domains: Cytochrome_C1

Protein Families: Druggable Genome

Protein Pathways: Alzheimer's disease, Cardiac muscle contraction, Huntington's disease, Metabolic pathways,

Oxidative phosphorylation, Parkinson's disease

MW: 35.4 kDa

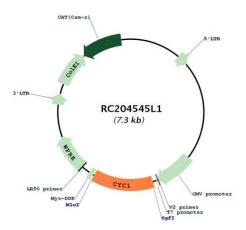
Gene Summary: This gene encodes a subunit of the cytochrome bc1 complex, which plays an important role

in the mitochondrial respiratory chain by transferring electrons from the Rieske iron-sulfur protein to cytochrome c. Mutations in this gene may cause mitochondrial complex III

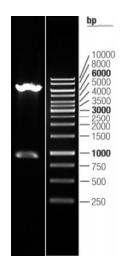
deficiency, nuclear type 6. [provided by RefSeq, Dec 2013]



Product images:



Circular map for RC204545L1



Double digestion of RC204545L1 using Sgfl and Mlul