

Product datasheet for RC203929L1

AEBP2 (NM_153207) Human Tagged Lenti ORF Clone

Product data:

Product Type: Expression Plasmids

Product Name: AEBP2 (NM_153207) Human Tagged Lenti ORF Clone

Tag:Myc-DDKSymbol:AEBP2

Mammalian Cell

Selection:

None

Vector: pLenti-C-Myc-DDK (PS100064)

E. coli Selection: Chloramphenicol (34 ug/mL)

ORF Nucleotide

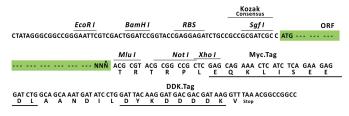
The ORF insert of this clone is exactly the same as(RC203929).

Sequence:

Restriction Sites: Sgfl-Mlul

Cloning Scheme:





^{*} The last codon before the Stop codon of the ORF.

ACCN: NM_153207

ORF Size: 885 bp

OriGene Technologies, Inc. 9620 Medical Center Drive, Ste 200

CN: techsupport@origene.cn

Rockville, MD 20850, US Phone: +1-888-267-4436 https://www.origene.com techsupport@origene.com EU: info-de@origene.com



AEBP2 (NM_153207) Human Tagged Lenti ORF Clone - RC203929L1

OTI Disclaimer: The molecular sequence of this clone aligns with the gene accession number as a point of

reference only. However, individual transcript sequences of the same gene can differ through naturally occurring variations (e.g. polymorphisms), each with its own valid existence. This clone is substantially in agreement with the reference, but a complete review of all prevailing

variants is recommended prior to use. More info

OTI Annotation: This clone was engineered to express the complete ORF with an expression tag. Expression

varies depending on the nature of the gene.

Components: The ORF clone is ion-exchange column purified and shipped in a 2D barcoded Matrix tube

containing 10ug of transfection-ready, dried plasmid DNA (reconstitute with 100 ul of water).

Reconstitution Method: 1. Centrifuge at 5,000xg for 5min.

2. Carefully open the tube and add 100ul of sterile water to dissolve the DNA.

3. Close the tube and incubate for 10 minutes at room temperature.

4. Briefly vortex the tube and then do a quick spin (less than 5000xg) to concentrate the liquid

at the bottom.

5. Store the suspended plasmid at -20°C. The DNA is stable for at least one year from date of

shipping when stored at -20°C.

RefSeq: NM 153207.4, NP 694939.1

RefSeq Size: 5660 bp RefSeq ORF: 1512 bp

Locus ID: 121536

UniProt ID: Q6ZN18

Cytogenetics: 12p12.3

Domains: zf-C2H2

MW: 33 kDa

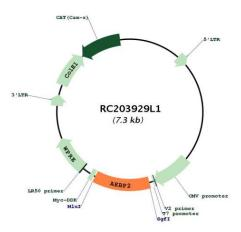
Gene Summary: DNA-binding transcriptional repressor. May interact with and stimulate the activity of the

PRC2 complex, which methylates 'Lys-9' and 'Lys-27' residues of histone H3.[UniProtKB/Swiss-

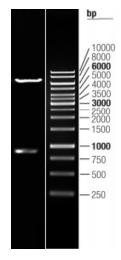
Prot Function]



Product images:



Circular map for RC203929L1



Double digestion of RC203929L1 using Sgfl and Mlul