

Product datasheet for RC203629L1

OriGene Technologies, Inc.

9620 Medical Center Drive, Ste 200 Rockville, MD 20850, US Phone: +1-888-267-4436 https://www.origene.com techsupport@origene.com EU: info-de@origene.com CN: techsupport@origene.cn

beta V Tubulin (TUBB) (NM_178014) Human Tagged Lenti ORF Clone

Product data:

Product Type: Expression Plasmids

Product Name: beta V Tubulin (TUBB) (NM_178014) Human Tagged Lenti ORF Clone

Tag: Myc-DDK

Symbol: beta V Tubulin

Synonyms: CDCBM6; CSCSC1; M40; OK/SW-cl.56; TUBB1; TUBB5

Mammalian Cell None

Selection:

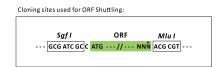
Vector:pLenti-C-Myc-DDK (PS100064)E. coli Selection:Chloramphenicol (34 ug/mL)

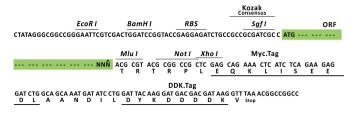
ORF Nucleotide The ORF insert of this clone is exactly the same as(RC203629).

Sequence:

Restriction Sites: Sgfl-Mlul

Cloning Scheme:





^{*} The last codon before the Stop codon of the ORF

ACCN: NM_178014

ORF Size: 1332 bp





beta V Tubulin (TUBB) (NM_178014) Human Tagged Lenti ORF Clone - RC203629L1

OTI Disclaimer: The molecular sequence of this clone aligns with the gene accession number as a point of

reference only. However, individual transcript sequences of the same gene can differ through naturally occurring variations (e.g. polymorphisms), each with its own valid existence. This clone is substantially in agreement with the reference, but a complete review of all prevailing

variants is recommended prior to use. More info

OTI Annotation: This clone was engineered to express the complete ORF with an expression tag. Expression

varies depending on the nature of the gene.

Components: The ORF clone is ion-exchange column purified and shipped in a 2D barcoded Matrix tube

containing 10ug of transfection-ready, dried plasmid DNA (reconstitute with 100 ul of water).

Reconstitution Method: 1. Centrifuge at 5,000xg for 5min.

2. Carefully open the tube and add 100ul of sterile water to dissolve the DNA.

3. Close the tube and incubate for 10 minutes at room temperature.

4. Briefly vortex the tube and then do a quick spin (less than 5000xg) to concentrate the liquid

at the bottom.

5. Store the suspended plasmid at -20°C. The DNA is stable for at least one year from date of

shipping when stored at -20°C.

RefSeq: <u>NM 178014.2</u>

 RefSeq Size:
 2688 bp

 RefSeq ORF:
 1335 bp

 Locus ID:
 203068

 UniProt ID:
 P07437

 Cytogenetics:
 6p21.33

Protein Families: Druggable Genome

Protein Pathways: Gap junction, Pathogenic Escherichia coli infection

MW: 49.7 kDa

Gene Summary: This gene encodes a beta tubulin protein. This protein forms a dimer with alpha tubulin and

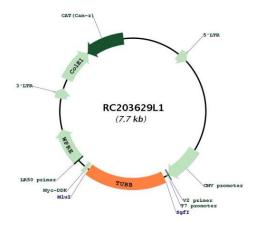
acts as a structural component of microtubules. Mutations in this gene cause cortical dysplasia, complex, with other brain malformations 6. Alternative splicing results in multiple

splice variants. There are multiple pseudogenes for this gene on chromosomes 1, 6, 7, 8, 9,

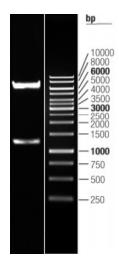
and 13. [provided by RefSeq, Jun 2014]



Product images:



Circular map for RC203629L1



Double digestion of RC203629L1 using Sgfl and Mlul $\,$