

Product datasheet for RC203305L1

OriGene Technologies, Inc.

9620 Medical Center Drive, Ste 200 Rockville, MD 20850, US Phone: +1-888-267-4436 https://www.origene.com techsupport@origene.com EU: info-de@origene.com CN: techsupport@origene.cn

N acetyl transferase 5 (NAA20) (NM_016100) Human Tagged Lenti ORF Clone

Product data:

Product Type: Expression Plasmids

Product Name: N acetyl transferase 5 (NAA20) (NM_016100) Human Tagged Lenti ORF Clone

Tag: Myc-DDK

Symbol: N acetyl transferase 5

Synonyms: dJ1002M8.1; NAT3; NAT3P; NAT5P

Mammalian Cell None

Selection:

Vector:pLenti-C-Myc-DDK (PS100064)E. coli Selection:Chloramphenicol (34 ug/mL)

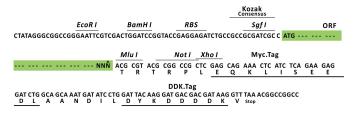
ORF Nucleotide The ORF insert of this clone is exactly the same as(RC203305).

Sequence:

Restriction Sites: Sgfl-Mlul

Cloning Scheme:





^{*} The last codon before the Stop codon of the ORF.

ACCN: NM_016100

ORF Size: 534 bp





N acetyl transferase 5 (NAA20) (NM_016100) Human Tagged Lenti ORF Clone - RC203305L1

OTI Disclaimer: The molecular sequence of this clone aligns with the gene accession number as a point of

reference only. However, individual transcript sequences of the same gene can differ through naturally occurring variations (e.g. polymorphisms), each with its own valid existence. This clone is substantially in agreement with the reference, but a complete review of all prevailing

variants is recommended prior to use. More info

OTI Annotation: This clone was engineered to express the complete ORF with an expression tag. Expression

varies depending on the nature of the gene.

Components: The ORF clone is ion-exchange column purified and shipped in a 2D barcoded Matrix tube

containing 10ug of transfection-ready, dried plasmid DNA (reconstitute with 100 ul of water).

Reconstitution Method: 1. Centrifuge at 5,000xg for 5min.

2. Carefully open the tube and add 100ul of sterile water to dissolve the DNA.

3. Close the tube and incubate for 10 minutes at room temperature.

4. Briefly vortex the tube and then do a quick spin (less than 5000xg) to concentrate the liquid

at the bottom.

5. Store the suspended plasmid at -20°C. The DNA is stable for at least one year from date of

shipping when stored at -20°C.

RefSeq: <u>NM 016100.2</u>

RefSeq Size: 1102 bp RefSeq ORF: 537 bp

Locus ID: 51126

UniProt ID: A6NHA3

Cytogenetics: 20p11.23

Domains: Acetyltransf

Protein Pathways: Glycerophospholipid metabolism, Limonene and pinene degradation, Phenylalanine

metabolism, Tyrosine metabolism

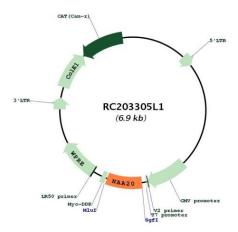
MW: 20.4 kDa

Gene Summary: NAT5 is a component of N-acetyltransferase complex B (NatB). Human NatB performs

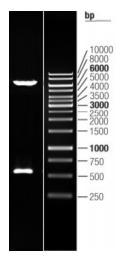
cotranslational N(alpha)-terminal acetylation of methionine residues when they are followed by asparagine (Starheim et al., 2008 [PubMed 18570629]).[supplied by OMIM, Apr 2009]



Product images:



Circular map for RC203305L1



Double digestion of RC203305L1 using Sgfl and Mlul $\,$