

Product datasheet for RC203289L4

9620 Medical Center Drive, Ste 200 Rockville, MD 20850, US Phone: +1-888-267-4436 https://www.origene.com techsupport@origene.com EU: info-de@origene.com CN: techsupport@origene.cn

OriGene Technologies, Inc.

CCNL1 (NM_020307) Human Tagged Lenti ORF Clone

Product data:

Product Type: Expression Plasmids

Product Name: CCNL1 (NM_020307) Human Tagged Lenti ORF Clone

Tag: mGFP Symbol: CCNL1

Synonyms: ania-6a; ANIA6A; BM-001; PRO1073

Mammalian Cell Puromycin

Selection:

Vector: pLenti-C-mGFP-P2A-Puro (PS100093)


E. coli Selection: Chloramphenicol (34 ug/mL)

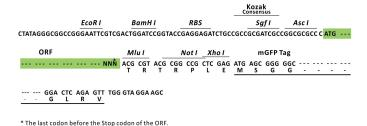
ORF Nucleotide The ORF insert of this clone is exactly the same as(RC203289).

Sequence:

Restriction Sites: AscI-Mlul

Cloning Scheme:





ACCN: NM_020307

ORF Size: 1578 bp





CCNL1 (NM_020307) Human Tagged Lenti ORF Clone - RC203289L4

OTI Disclaimer: The molecular sequence of this clone aligns with the gene accession number as a point of

reference only. However, individual transcript sequences of the same gene can differ through naturally occurring variations (e.g. polymorphisms), each with its own valid existence. This clone is substantially in agreement with the reference, but a complete review of all prevailing

variants is recommended prior to use. More info

OTI Annotation: This clone was engineered to express the complete ORF with an expression tag. Expression

varies depending on the nature of the gene.

Components: The ORF clone is ion-exchange column purified and shipped in a 2D barcoded Matrix tube

containing 10ug of transfection-ready, dried plasmid DNA (reconstitute with 100 ul of water).

Reconstitution Method: 1. Centrifuge at 5,000xg for 5min.

2. Carefully open the tube and add 100ul of sterile water to dissolve the DNA.

3. Close the tube and incubate for 10 minutes at room temperature.

4. Briefly vortex the tube and then do a quick spin (less than 5000xg) to concentrate the liquid

at the bottom.

5. Store the suspended plasmid at -20°C. The DNA is stable for at least one year from date of

shipping when stored at -20°C.

RefSeq: <u>NM 020307.2</u>

 RefSeq Size:
 2625 bp

 RefSeq ORF:
 1581 bp

 Locus ID:
 57018

 UniProt ID:
 Q9UK58

Cytogenetics: 3q25.31

Domains: CYCLIN, cyclin

Protein Families: Druggable Genome

MW: 59.6 kDa

Gene Summary: Involved in pre-mRNA splicing. Functions in association with cyclin-dependent kinases (CDKs)

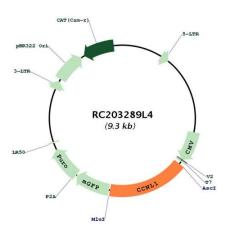
(PubMed:18216018). Inhibited by the CDK-specific inhibitor CDKN1A/p21 (PubMed:11980906). May play a role in the regulation of RNA polymerase II (pol II). May be a candidate proto-

oncogene in head and neck squamous cell carcinomas (HNSCC) (PubMed:12414649,

PubMed:15700036).[UniProtKB/Swiss-Prot Function]



Product images:



Circular map for RC203289L4