

## Product datasheet for RC201204L4

#### OriGene Technologies, Inc.

9620 Medical Center Drive, Ste 200 Rockville, MD 20850, US Phone: +1-888-267-4436 https://www.origene.com techsupport@origene.com EU: info-de@origene.com CN: techsupport@origene.cn

### GM CSF Receptor alpha (CSF2RA) (NM\_172245) Human Tagged Lenti ORF Clone

**Product data:** 

**Product Type:** Expression Plasmids

**Product Name:** GM CSF Receptor alpha (CSF2RA) (NM\_172245) Human Tagged Lenti ORF Clone

Tag: mGFP

Symbol: GM CSF Receptor alpha

Synonyms: alphaGMR; CD116; CDw116; CSF2R; CSF2RAX; CSF2RAY; CSF2RX; CSF2RY; GM-CSF-R-alpha;

GMCSFR; GMCSFR-alpha; GMR; GMR-alpha; SMDP4

Mammalian Cell

Selection:

Puromycin

**Vector:** pLenti-C-mGFP-P2A-Puro (PS100093)

E. coli Selection: Chloramphenicol (34 ug/mL)

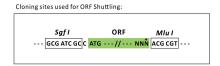
**ORF Nucleotide** 

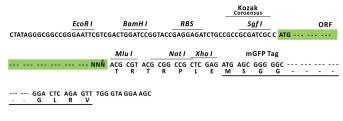
The ORF insert of this clone is exactly the same as(RC201204).

Sequence:

**Restriction Sites:** Sgfl-Mlul

**Cloning Scheme:** 





\* The last codon before the Stop codon of the ORF.

**ACCN:** NM\_172245 **ORF Size:** 1200 bp



#### GM CSF Receptor alpha (CSF2RA) (NM\_172245) Human Tagged Lenti ORF Clone - RC201204L4

**OTI Disclaimer:** The molecular sequence of this clone aligns with the gene accession number as a point of

reference only. However, individual transcript sequences of the same gene can differ through naturally occurring variations (e.g. polymorphisms), each with its own valid existence. This clone is substantially in agreement with the reference, but a complete review of all prevailing

variants is recommended prior to use. More info

**OTI Annotation:** This clone was engineered to express the complete ORF with an expression tag. Expression

varies depending on the nature of the gene.

**Components:** The ORF clone is ion-exchange column purified and shipped in a 2D barcoded Matrix tube

containing 10ug of transfection-ready, dried plasmid DNA (reconstitute with 100 ul of water).

**Reconstitution Method:** 1. Centrifuge at 5,000xg for 5min.

2. Carefully open the tube and add 100ul of sterile water to dissolve the DNA.

3. Close the tube and incubate for 10 minutes at room temperature.

4. Briefly vortex the tube and then do a quick spin (less than 5000xg) to concentrate the liquid

at the bottom.

5. Store the suspended plasmid at -20°C. The DNA is stable for at least one year from date of

shipping when stored at -20°C.

**RefSeq:** <u>NM 172245.1</u>

 RefSeq Size:
 1831 bp

 RefSeq ORF:
 1203 bp

 Locus ID:
 1438

 UniProt ID:
 P15509

Cytogenetics: X;Y

**Protein Families:** Druggable Genome, Secreted Protein, Transmembrane

**Protein Pathways:** Cytokine-cytokine receptor interaction, Hematopoietic cell lineage, Jak-STAT signaling

pathway, Pathways in cancer

MW: 46.2 kDa

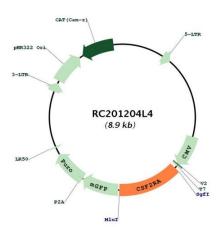
**Gene Summary:** The protein encoded by this gene is the alpha subunit of the heterodimeric receptor for

colony stimulating factor 2, a cytokine which controls the production, differentiation, and function of granulocytes and macrophages. The encoded protein is a member of the cytokine family of receptors. This gene is found in the pseudoautosomal region (PAR) of the X and Y chromosomes. Multiple transcript variants encoding different isoforms have been found for this gene, with some of the isoforms being membrane-bound and others being soluble.

[provided by RefSeq, Jul 2008]



# **Product images:**



Circular map for RC201204L4