

### **Product datasheet for RC200185**

#### 9620 Medical Center Drive, Ste 200 Rockville, MD 20850, US Phone: +1-888-267-4436

OriGene Technologies, Inc.

Rockville, MD 20850, US
Phone: +1-888-267-4436
https://www.origene.com
techsupport@origene.com
EU: info-de@origene.com
CN: techsupport@origene.cn

## HIG2 (HILPDA) (NM\_013332) Human Tagged ORF Clone

**Product data:** 

**Product Type:** Expression Plasmids

Product Name: HIG2 (HILPDA) (NM\_013332) Human Tagged ORF Clone

Tag: Myc-DDK

Symbol: HIG2

Synonyms: C7orf68; HIG-2; HIG2

Mammalian Cell

Selection:

Neomycin

Vector:pCMV6-Entry (PS100001)E. coli Selection:Kanamycin (25 ug/mL)

ORF Nucleotide >RC200185 representing NM\_013332

Sequence: Red=Cloning site Blue=ORF Green=Tags(s)

TTTTGTAATACGACTCACTATAGGGCGGCCGGGAATTCGTCGACTGGATCCGGTACCGAGGAGATCTGCC

GCCGCGATCGCC

ATGAAGCATGTGTTGAACCTCTACCTGTTAGGTGTGGTACTGACCCTACTCTCCATCTTCGTTAGAGTGATGGAGTCCCTAGAGGGCCTTACTAGAGAGCCCATCGCCTGGGACCTCCTGGACCACCAGAAGCCAACTAGC

**ACGCGT**ACGCGGCCGCTCGAGCAGAAACTCATCTCAGAAGAGGATCTGGCAGCAAATGATATCCTGGATT

ACAAGGATGACGACGATAAGGTTTAA

**Protein Sequence:** >RC200185 representing NM\_013332

Red=Cloning site Green=Tags(s)

 ${\tt MKHVLNLYLLGVVLTLLSIFVRVMESLEGLLESPSPGTSWTTRSQLANTEPTKGLPDHPSRSM}$ 

TRTRPLEQKLISEEDLAANDILDYKDDDDKV

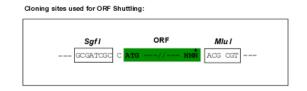
Chromatograms: <a href="https://cdn.origene.com/chromatograms/mk8102">https://cdn.origene.com/chromatograms/mk8102</a> b03.zip

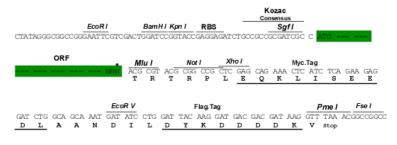
**Restriction Sites:** Sgfl-Mlul





#### **Cloning Scheme:**





<sup>\*</sup> The last codon before the Stop codon of the ORF

**ACCN:** NM\_013332

ORF Size: 189 bp

**OTI Disclaimer:** Due to the inherent nature of this plasmid, standard methods to replicate additional amounts

of DNA in E. coli are highly likely to result in mutations and/or rearrangements. Therefore, OriGene does not guarantee the capability to replicate this plasmid DNA. Additional amounts of DNA can be purchased from OriGene with batch-specific, full-sequence verification at a reduced cost. Please contact our customer care team at custsupport@origene.com or by

calling 301.340.3188 option 3 for pricing and delivery.

The molecular sequence of this clone aligns with the gene accession number as a point of reference only. However, individual transcript sequences of the same gene can differ through naturally occurring variations (e.g. polymorphisms), each with its own valid existence. This clone is substantially in agreement with the reference, but a complete review of all prevailing

variants is recommended prior to use. More info

**OTI Annotation:** This clone was engineered to express the complete ORF with an expression tag. Expression

varies depending on the nature of the gene.

**Components:** The ORF clone is ion-exchange column purified and shipped in a 2D barcoded Matrix tube

containing 10ug of transfection-ready, dried plasmid DNA (reconstitute with 100 ul of water).



**Reconstitution Method:** 

- 1. Centrifuge at 5,000xg for 5min.
- 2. Carefully open the tube and add 100ul of sterile water to dissolve the DNA.
- 3. Close the tube and incubate for 10 minutes at room temperature.
- 4. Briefly vortex the tube and then do a quick spin (less than 5000xg) to concentrate the liquid at the bottom.

5. Store the suspended plasmid at -20°C. The DNA is stable for at least one year from date of shipping when stored at -20°C.

RefSeq: <u>NM 013332.4</u>

 RefSeq Size:
 1432 bp

 RefSeq ORF:
 192 bp

 Locus ID:
 29923

 UniProt ID:
 Q9Y5L2

Cytogenetics: 7q32.1

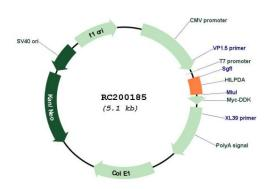
**Protein Families:** Transmembrane

MW: 7 kDa

Gene Summary: Increases intracellular lipid accumulation. Stimulates expression of cytokines including IL6,

MIF and VEGFA. Enhances cell growth and proliferation.[UniProtKB/Swiss-Prot Function]

# **Product images:**



Circular map for RC200185