

## **Product datasheet for RA25069-100**

## Nbn (350-400) Rabbit Polyclonal Antibody

## **Product data:**

**Product Type:** Primary Antibodies

Applications: IHC, WB

Reactivity: Human, Mouse

**Host:** Rabbit

**Isotype:** lgG

Clonality: Polyclonal

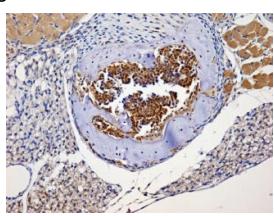
Formulation: State: Aff - Purified

Gene Name: Mus musculus nibrin (Nbn)

Database Link: Entrez Gene 4683 HumanEntrez Gene 27354 Mouse

Synonyms: NBN, NBS, NBS1, P95

## **Product images:**



NBS1 staining of paraffin-embedded mouse bone marrow.

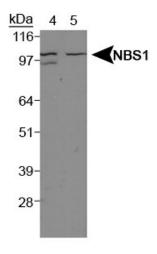
OriGene Technologies, Inc.

Rockville, MD 20850, US Phone: +1-888-267-4436 techsupport@origene.com EU: info-de@origene.com CN: techsupport@origene.cn

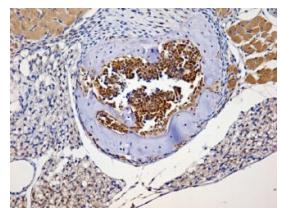
9620 Medical Center Drive, Ste 200



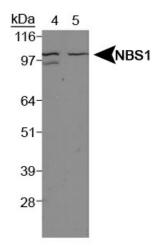




NBS1 Antibody-Western Blot on NIH/3T3 (Lane 4) and HeLa whole cell extract (Lane 5).



NBS1 staining of paraffin-embedded mouse bone marrow.



NBS1 Antibody-Western Blot on NIH/3T3 (Lane 4) and HeLa whole cell extract (Lane 5).