

## **Product datasheet for CR560447**

## **Tissue Total RNA, Kidney**

## **Product data:**

**Product Type:** Total RNA

**Disease State:** Cancer

**Diagnosis Category:** Renal Cell Carcinoma

Tissue: Kidney

**Frozen Sample ID:** FR00030F29 **Case ID:** CI0000010906

Prep: 1

Vial ID: RN00003D94

Tissue of Origin: Kidney
Site of Finding: Kidney
Appearance: Tumor

Sample Diagnosis (from Carcinoma of kidney, renal cell, papillary

Pathology Verification):

Normal: 0%

Lesional: 0%

**Tumor:** 75%

Tumor Hypo/Acellular 25%

Stroma:

Tumor Hypercellular 0%

Stroma:

Necrosis: 0%

Pathology Verification Tumor: papillary cores contain abundant foam cells; Tumor Stroma (Cellular): Inflammatory

1.76

notes from H&E review: cells

oce in our right review.

**Bioanalyzer Ratio** 

(28S/18S):

ular): Inflammatory

**OriGene Technologies, Inc.** 9620 Medical Center Drive, Ste 200

CN: techsupport@origene.cn

Rockville, MD 20850, US Phone: +1-888-267-4436 https://www.origene.com techsupport@origene.com EU: info-de@origene.com





CASE Diagnosis (from medical center path report):

Carcinoma of kidney, renal cell, papillary

**Age:** 71

Gender: Male

Race: White or Caucasian

Tumor Grade: Fuhrman G3: Nuclei very irregular

Minimum Stage

Grouping:

T (Extent of Primary

Tumor):

T1

N (Lymph node

metastasis):

N0

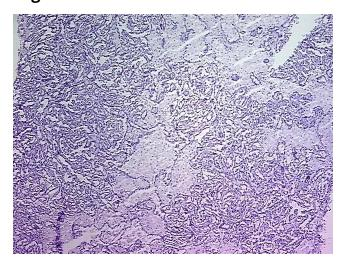
M (Distant metastasis): MX

Storage: Store tissue total RNA at -80°C.

**Stability:** These products are stable for one year from date of shipping when stored at -80°C without

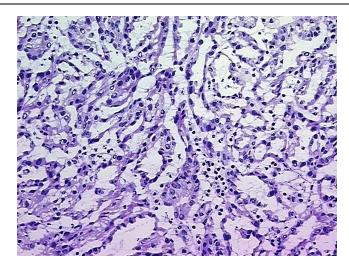
repeated freeze/thaws.

## **Product images:**

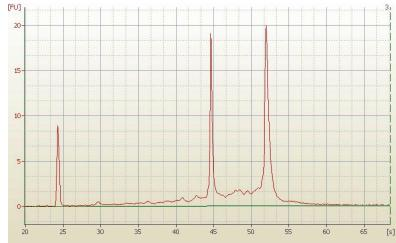


4x Image





20x Image



RNA Electropherogram Image



RNA RT-PCR Image