

Product datasheet for AP23485PU-N

rioduct datasilect for Ar25465FO-N

GALNT10 (N-term) Rabbit Polyclonal Antibody

Product data:

Product Type: Primary Antibodies

Applications: ELISA, IHC, WB

Recommended Dilution: ELISA.

Immunohistochemistry on Paraffin Sections: 5 µg/ml.

Western Blot: 1 - 2 μg/ml.

Reactivity: Human, Mouse, Rat

Host: Rabbit

Clonality: Polyclonal

Immunogen: Synthetic peptide - KLH conjugated

Specificity: This antibody reacts to the N-term of UDP-N-acetyl-alpha-D-galactosamine:polypeptide N-

acetylgalactosaminyltransferase 10 (GalNAc-T10) (GALNT10).

Formulation: PBS containing 0.02% sodium azide as preservative

State: Liquid purfied Ig fraction

Concentration: lot specific

Purification: Immunoaffinity Chromatography

Conjugation: Unconjugated

Storage: Store the antibody undiluted at 2-8°C.

Stability: Shelf life: one year from despatch.

Gene Name: polypeptide N-acetylgalactosaminyltransferase 10

Database Link: Entrez Gene 170501 RatEntrez Gene 171212 MouseEntrez Gene 55568 Human

Q86SR1

Synonyms: GalNAc transferase 10, pp-GaNTase 10, GalNAc-T10

Protein Families: Transmembrane

Protein Pathways: Metabolic pathways, O-Glycan biosynthesis



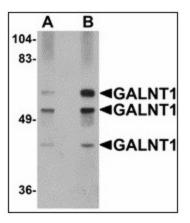
OriGene Technologies, Inc. 9620 Medical Center Drive, Ste 200

CN: techsupport@origene.cn

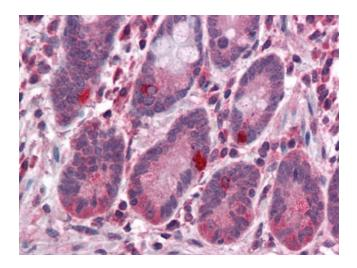
Rockville, MD 20850, US Phone: +1-888-267-4436 https://www.origene.com techsupport@origene.com EU: info-de@origene.com



Product images:

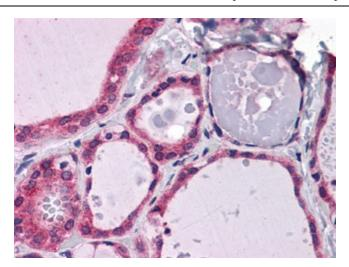


Western blot analysis of GALNT10 in rat brain tissue lysate with GALNT10 antibody at (A) 1 and (B) 2 ug/ml.



Human Small Intestine: Formalin-Fixed, Paraffin-Embedded (FFPE)





Human Thyroid: Formalin-Fixed, Paraffin-Embedded (FFPE)