

Product datasheet for AM20952PU-N

OriGene Technologies, Inc.

9620 Medical Center Drive, Ste 200 Rockville, MD 20850, US Phone: +1-888-267-4436 https://www.origene.com techsupport@origene.com EU: info-de@origene.com CN: techsupport@origene.cn

Talin 1 (TLN1) Mouse Monoclonal Antibody [Clone ID: 2E10]

Product data:

Product Type: Primary Antibodies

Clone Name: 2E10

Applications: ELISA, IHC, WB

Recommended Dilution: ELISA.

Immunohistochemistry on Paraffin Sections: 5 µg/ml.

Western Blot.

Reactivity: Human, Mouse, Rat

Host: Mouse Isotype: IgG3

Clonality: Monoclonal

Immunogen: Recombinant protein, TLN1 (NP_006280, 1052 a.a. ~ 1150 a.a) partial recombinant protein

with GST tag. MW of the GST tag alone is 26 KDa.

Specificity: This antibody reacts to Talin 1 (TLN1).

Formulation: PBS, pH 7.2

State: Liquid purfied Ig fraction

Purification: Protein A Chromatography

Conjugation: Unconjugated

Storage: Store the antibody at -20°C.

Avoid repeated freezing and thawing.

Stability: Shelf life: one year from despatch.

Gene Name: talin 1

Database Link: Entrez Gene 21894 MouseEntrez Gene 313494 RatEntrez Gene 7094 Human

Q9Y490

Synonyms: KIAA1027, TLN

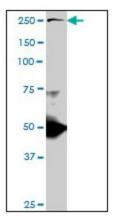
Protein Families: Druggable Genome

Protein Pathways: Focal adhesion






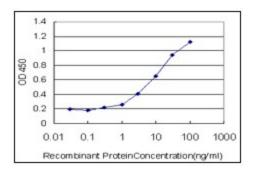
Product images:



TLN1 monoclonal antibody clone 2E10. Western Blot analysis of TLN1 expression in PC-12.

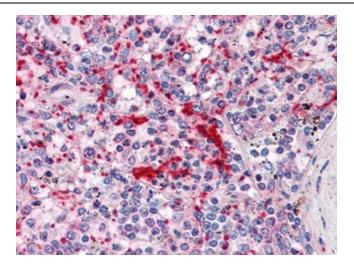


TLN1 monoclonal antibody clone 2E10. Western Blot analysis of TLN1 expression in Raw 264.7.

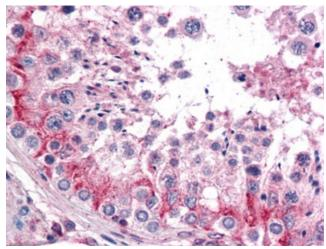


Detection limit for recombinant GST tagged TLN1 is approximately 0.3 ng/ml as a capture antibody.





Human Spleen: Formalin-Fixed, Paraffin-Embedded (FFPE)



Human Testis: Formalin-Fixed, Paraffin-Embedded (FFPE)